# P@LARIS BANGER



# TO DO For the past two decades, RANGER has set the standard through industry-leading innovation, unmatched capability, and unrelenting toughness, making it the number one utility side-by-side for over 10-years running.

### **2020 LINEUP**

**1000 FAMILY** 3-SEAT & CREW

P. **14** 







RANGER CREW 1000



RANGER XP 1000



RANGER CREW XP 1000



RANGER XP 1000 Northstar Edition





RANGER XP 1000 High lifter edition



RANGER CREW XP 1000 High lifter edition

**570 FULL-SIZE** 3-SEAT & CREW



P. **60** 

RANGER 570 FULL-SIZE



RANGER CREW 570-6 FULL-SIZE

### **570/500 MID-SIZE** 2-SEAT & CREW P. **62**



RANGER 500



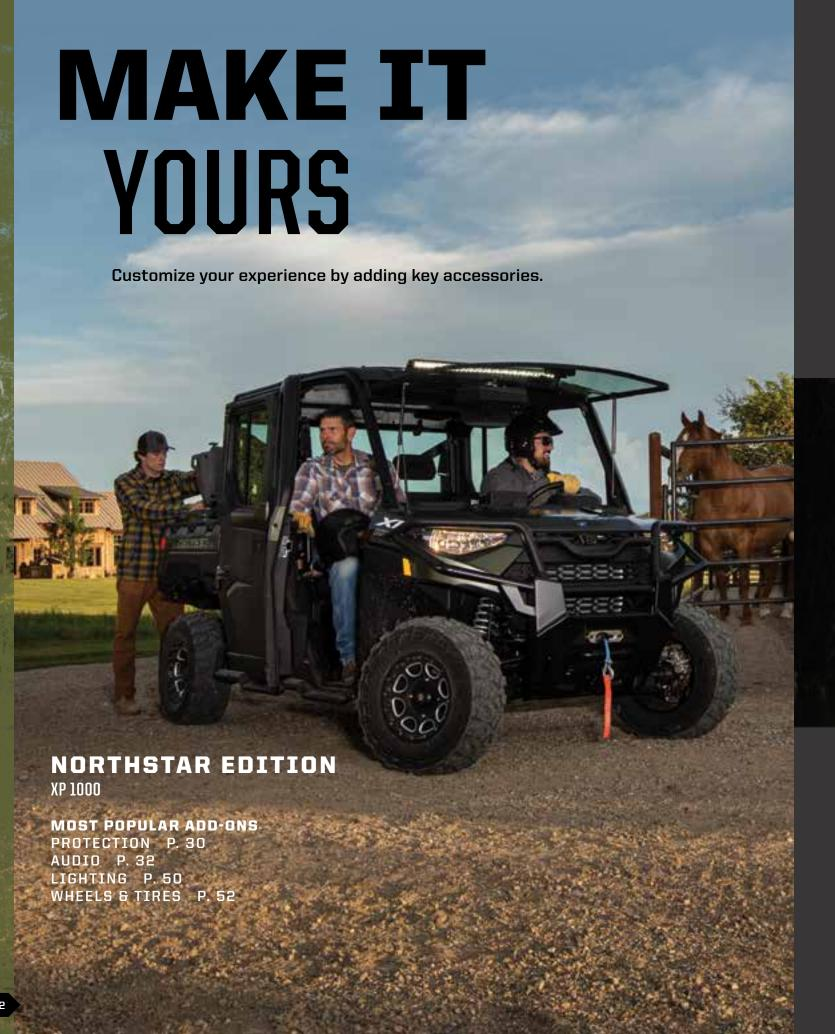
RANGER CREW 570-4

### CONTENTS

1	OOO FAMILY 3-SEAT & CREW	14
	ROOFS	16
	WINDSHIELDS	18
	REAR PANELS	20
	DOORS	22
	CAB COMFORT & CONVENIENCE	24
	ELECTRICAL	26
	WINCHES	28
	PROTECTION	30
	RIDE COMMAND & AUDIO	32
	STORAGE	36
Œ	OMMON ACCESSORIES	40
	POLARIS NORTHSTAR COOLERS	40
	HUNT	42
	COLD WEATHER	44
	PLOWS	46
	LIGHTING	50
	WHEELS & TIRES	52
-5	70 FULL-SIZE 3-SEAT 8 CREW	60
	70 FULL-SIZE 3-SEAT 8 CREW	60
	70 FULL-SIZE 3-SEAT & CREW	60
	70 FULL-SIZE 3-SEAT & CREW 70/500 MID-SIZE 2-SEAT & CREW ROOFS & DOORS	<b>60 62</b> <sub>64</sub>
	70 FULL-SIZE 3-SEAT & CREW 70/500 MID-SIZE 2-SEAT & CREW ROOFS & DOORS WINDSHIELDS & REAR PANELS	<b>60 62</b> 64 66
	70 FULL-SIZE 3-SEAT & CREW 70/500 MID-SIZE 2-SEAT & CREW ROOFS & DOORS WINDSHIELDS & REAR PANELS CONVENIENCE & PROTECTION	<b>60 62</b> 64 66 68
	70 FULL-SIZE 3-SEAT & CREW 70/500 MID-SIZE 2-SEAT & CREW ROOFS & DOORS WINDSHIELDS & REAR PANELS CONVENIENCE & PROTECTION WINCHES	<b>60 62</b> 64 66 68 69
	70 FULL-SIZE 3-SEAT & CREW 70/500 MID-SIZE 2-SEAT & CREW ROOFS & DOORS WINDSHIELDS & REAR PANELS CONVENIENCE & PROTECTION	<b>60 62</b> 64 66 68
5	70 FULL-SIZE 3-SEAT 8 CREW 70/500 MID-SIZE 2-SEAT 8 CREW ROOFS 6 DOORS WINDSHIELDS 6 REAR PANELS CONVENIENCE 6 PROTECTION WINCHES STORAGE	60 62 64 66 68 69 70
5	70 FULL-SIZE 3-SEAT 8 CREW 70/500 MID-SIZE 2-SEAT 8 CREW ROOFS 8 DOORS WINDSHIELDS 6 REAR PANELS CONVENIENCE 8 PROTECTION WINCHES STORAGE (P 900 3-SEAT 8 CREW	60 62 64 66 68 69 70
5	70 FULL-SIZE 3-SEAT 8 CREW 70/500 MID-SIZE 2-SEAT 8 CREW ROOFS 8 DOORS WINDSHIELDS 8 REAR PANELS CONVENIENCE 8 PROTECTION WINCHES STORAGE  (P 900 3-SEAT 8 CREW WINCHES	60 62 64 66 68 69 70 72
5	70 FULL-SIZE 3-SEAT 8 CREW 70/500 MID-SIZE 2-SEAT 8 CREW ROOFS 8 DOORS WINDSHIELDS 8 REAR PANELS CONVENIENCE 8 PROTECTION WINCHES STORAGE (P 900 3-SEAT 8 CREW WINCHES ROOFS	60 62 64 66 68 69 70 72 72
5	70 FULL-SIZE 3-SEAT 8 CREW 70/500 MID-SIZE 2-SEAT 8 CREW ROOFS 8 DOORS WINDSHIELDS 6 REAR PANELS CONVENIENCE 8 PROTECTION WINCHES STORAGE (P 900 3-SEAT 8 CREW WINCHES ROOFS WINDSHIELDS	60 62 64 66 68 69 70 72 72 73 74
5	70 FULL-SIZE 3-SEAT 8 CREW  70/500 MID-SIZE 2-SEAT 8 CREW  ROOFS 8 DOORS  WINDSHIELDS 8 REAR PANELS  CONVENIENCE 8 PROTECTION  WINCHES  STORAGE  P 900 3-SEAT 8 CREW  WINCHES  ROOFS  WINDSHIELDS  REAR PANELS 8 DOORS	60 62 64 66 68 69 70 72 72 73 74 76
5	70 FULL-SIZE 3-SEAT 8 CREW  70/500 MID-SIZE 2-SEAT 8 CREW  ROOFS 8 DOORS  WINDSHIELDS 8 REAR PANELS  CONVENIENCE 8 PROTECTION  WINCHES  STORAGE  (P 900 3-SEAT 8 CREW  WINCHES  ROOFS  WINDSHIELDS  REAR PANELS 6 DOORS  CAB COMFORT 8 CONVENIENCE	60 62 64 66 68 69 70 72 72 73 74 76 78
5	70 FULL-SIZE 3-SEAT & CREW  70/500 MID-SIZE 2-SEAT & CREW  ROOFS & DOORS  WINDSHIELDS & REAR PANELS  CONVENIENCE & PROTECTION  WINCHES  STORAGE  7P 900 3-SEAT & CREW  WINCHES  ROOFS  WINDSHIELDS  REAR PANELS & DOORS  CAB COMFORT & CONVENIENCE  STORAGE	60 64 66 68 69 70 72 72 73 74 76 78
5	70 FULL-SIZE 3-SEAT 8 CREW  70/500 MID-SIZE 2-SEAT 8 CREW  ROOFS 8 DOORS  WINDSHIELDS 8 REAR PANELS  CONVENIENCE 8 PROTECTION  WINCHES  STORAGE  (P 900 3-SEAT 8 CREW  WINCHES  ROOFS  WINDSHIELDS  REAR PANELS 6 DOORS  CAB COMFORT 8 CONVENIENCE	60 62 64 66 68 69 70 72 72 73 74 76 78

ANGER	<b>150</b> YOUTH	8	3

_		
1	PARTS & GARAGE	84
	OIL & LUBRICANTS	84
	MAINTENANCE	86
	HD PARTS	90
	SERVICE PARTS	92
	BATTERY & LIFTS	94
	GARAGE & TRAILERING	96
	APPAREL & HELMETS	98
	OUTERWEAR & PROTECTION	98
	LIFESTYLE & CAPS	104







XP 1000

RANGER PRO SHIELD


CAB SYSTEM

WINCHES

STORAGE

LIGHTING





# STANDARDS HIGH. WE DO.







WE HOLD OUR PARTNERS TO THE SAME STANDARDS



WHEELS, TIRES & LIGHTING DESIGNED WITH

POLARIS TO MAXIMIZE PERFORMANCE

**MB**QUART**I**°

IGNITE AND FUEL YOUR PASSION FOR PRECISE



PRODUCTS SO GOOD THEY REPLACE OR REPAIR THEM FOR LIFE



MAKING PRODUCTS FOR AVID





# ENGINEERED FOR MORE



**DRIVEN TO DO MORE. RANGER** is the world's most trusted, most capable, work partner in the world. Developed and tested along with the vehicle, Polaris Engineered Accessories are designed for seamless integration and simple installation to get more done, year-round.

### DO MORE

LOCK & RIDE

P 36

### CARGO BOX VERSATILITY

Lock & Ride mounting locations allow for limitless customization to let you work the way you want.

### SUPERIOR INTEGRATION

PRO HEAVY DUTY SERIES

WINCHIES P. 28

### INTEGRATED WINCH MOUNT & PRE-WIRED

Designated mounting points and pre-wired contactors ensure a perfect fit and the strongest place to attach the Polaris Engineered winch - the most dependable winch for your RANGER. With wiring built right into the vehicle, we made this the easiest RANGER winch ever made to install.



P. 46

### **INTEGRATED** PLOW MOUNT

The attachment points for the best-in-class Glacier® Plow System are integrated right at the factory and feature an innovative drive-up and go installation process.



P. 26

### PLUG & PLAY ELECTRICAL ()-

A revolution in electrical accessory integration, the Polaris PULSE Electrical System allows for a simple Plug & Play approach for adding power to Polaris Engineered Accessories.

### **INDUSTRY-LEADING COMFORT**

### THE BEST SEALING CAB

With the profile channels engineered into the roll cage, body plastics molded to seal and cab accessories designed to keep the elements out, the RANGER Pro Shield Cab System offers an industry-leading dust seal.



P. 10



INDUSTRY-LEADING **COMFORT** 

Look for the RANGER PRO SHIELD Logo for the 4 components to customize your RANGER with the industry's tightest sealing cab.



EASY-ON/OFF **HINGES** 

### ULTIMATE CLARITY

Tempered safety glass, clear to see through and shatterproof.

### COLOR MATCHED

Key color matched accent panels available for all XP 1000 & 1000 models.

### PROTECTION

Inner & outer shells are made from high-quality, injection-molded plastics using a state-of the art process to shield from the elements and more.

### DURABLE CONSTRUCTION

Once installed, the pin system With a 2.5 cm tube steel frame these doors allows for easy on & off. can handle the rigors of the off-road.

THE RANGER PRO SHIELD

CAB SYSTEM DOMINATES



We set out to develop the best-performing, tightest-sealing cab. Dust, water, noise - tested to military standards

- The results speak for themselves.











AVAILABLE FOR

RANGER XP 1000 **8 RANGER 1000** 

P&LARIS®

ENGINEERED

A FRAME DESIGNED FOR A CAB

RANNE/E/R

All RANGER cab components fit perfectly to the contours of the RANGER XP 1000 and RANGER 1000 profile tube cab frame, floor and body panels, allowing for a 360° gasket seal, seamless fit and installation providing

unprecedented protection from the elements.





## **SUPERIOR**

# 

Right from the factory, your vehicle is built to make essential accessories like winches and plows easy to use day-in and day-out. Mounting brackets are designed into the oversized factory bumper and wiring is routed securely and properly. When it comes to RANGER, Polaris Engineered Accessories make work easier so you can get more done.







WINCHES P. 28

# POLARIS ENGINEERED WINCH FEATURES



Tested **1,200+** pulls at max load, it works when you need it to



Built to withstand -29°C temperatures



Sealed motor & heavy duty gears OPERATE FULLY SUBMERGED UNDERWATER



MILITARY tested & approved





### **GLACIER® FEATURES**



To install the plow, simply lift the mount lock handle and pull forward.



No loss of factory ground clearance when not plowing.



Don't have to crawl under the machine to release the plow blade from the vehicle.



No trimming of vehicle plastic or fascia required to mount plow or winch.

ANGLE YOUR BLADE RIGHT FROM YOUR SEAT





# RANGER 1000 FAMILY









RANGER XP 1000 & RANGER 1000

# MAKE IT YOURS.

WORK HARD AND GET IT DONE with Polaris Engineered Accessories for your RANGER. Start with the ultimate in all-season performance and comfort with the best cab components in the industry. Find everything you need to outfit your RANGER for the task at hand.

### HUNT

■ ROOFS	P. 16
■ STORAGE	P. 36
■ LIGHTING	P. 50
■ HUNT ACCESSORIES	P. 42

### RANCH

■ WINDSHIELDS	P. 18
REAR PANELS	P. 20
■ PROTECTION	P. 30
■ STORAGE	P. 36
■ WHEELS & TIRES	P. 52

### WORK

■ DOORS	P. 22
■ WINCHES	P. 28
■ STORAGE	P. 36
LIGHTING	P 50

### TRAIL

DOORS	P. 22
WINCHES	P. 28
STORAGE	P. 36
LIGHTING	P. 50

14

### ROOFS



**PREMIUM** FINISH & **QUIETER RIDE** 


# POLY 5 STEEL

- Water run-off
- Polaris PULSE Plug & Play
- Liner ready
- Lightweight

- Heavy duty/durable
- Low profile
- Unique style









**EASY AND FAST** INSTALLATION

### TO SHIELD AGAINST DRIVING RAIN OR THE BLISTERING SUN,

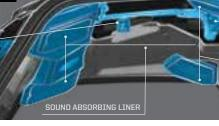
a roof is the first must-have of the Polaris Engineered cab components. Choose from poly or steel, and get on your way with protective peace of mind.



PREMIUM & SPORT ROOF FEATURES

SEE AUDIO OPTIONS P. 32



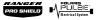


### POLY

Lightweight, durable and impact-resistant. A poly roof can take the abuse of a tough trail and still protect.

### PREMIUM ROOF - POLY

- » POLARIS PURSUIT CAMO 2882913
- » BLACK 2882912
- XP 1000 '17-20, 1000 '20 TNCI LINES BODE I TNER



SPORT ROOF - POLY TOPSELLER

» BLACK • 2882911 XP 1000 '17-20 1000 '20





Get a touch of premium comfort, reduce cab noise and hide wiring.

Included with Premium Poly Roofs.

### PREMIUM ROOF LINER

» 2882914

XP 1000 '17-20, 1000 '20 WORKS WITH 2882911, 2882912, 2882913





### **PREMIUM ROOF CREW - POLY** » POLARIS PURSUIT CAMO • 2883277

CREW XP 1000 '17-20, CREW 1000 '20

ROOF LINER INCLUDED WITH CAMO





» BLACK • 2883274

CREW XP 1000 '17-20, CREW 1000 '20



### **PREMIUM ROOF LINER - CREW**

ADD POWER TO PREMIUM & SPORT ROOFS - P. 26

» 2883457

CREW XP 1000 '17-20, CREW 1000 '20





### **PLUG & PLAY**

STEEL ROOFS NOT COMPATIBLE WITH OVERHEAD PULSE



For the ultimate in strength and protection.

### **HD ROOF - STEEL**

» 2879881

XP 1000 '17-20, 1000 '20 ROOF LINER INCLUDED



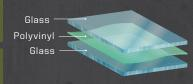


**HD ROOF CREW - STEEL** 

» 2880334

CREW XP 1000 '17-20, CREW 1000 '20

### **WINDSHIELDS**



# GLASS VS POLY

- Superior optical clarity
- · Scratch resistant
- · Curved to fit, seals tight
- · Cold weather/ heavy duty
- · Wiper ready



- Lightweight, flexible, easy to store/remove
- Impact-resistant
- · 360° seal keeps out rain and dust



Hard Coat

Hard Coat





**AIRTIGHT GASKET SEAL** 



MULTI-**FUNCTION FEATURES** 

# 3-Position Adjustable Venting Closed

### TIP-OUT WINDSHIELD - GLASS TOPSELLET

- · Offers 3 positions-open, closed and vented
- · Tip-out design allows for partial
- · Gas shocks assist in easy opening and closing
- 360° gasket for reliable protection and comfort
- Improved interior sound dampening venting or open-air freedom

· Automotive-style curved glass

· Scratch-resistant safety glass

- Bolt-on design installs directly
- Designated mounting locations

### » 2882874

XP 1000 '18-20, CREW XP 1000 '19-20, CREW 1000 '20, 1000 '20



### · Provides the highest level of scratch resistance

- · 360° gasket for reliable protection and comfort
- Automotive-style curved glass
- · Scratch-resistant safety glass
- · Improved interior sound dampening and optimized visibility

XP 1000 '17-20, CREW XP 1000 '17-20. CREW 1000 '20, 1000 '20

### HARD COAT POLY // 30X MORE SCRATCH RESISTANT



### **FULL WINDSHIELD VENTED**

- HARD COAT POLY TOPSELLER
- · Frameless design for maximum visibility
- · Added vents for airflow on a hot day or defrosting on a cold day
- » 2883266

XP 1000 '17-20, CREW XP 1000 '17-20,



### **FULL WINDSHIELD**

- HARD COAT POLY

- » 2883300



### FLIP-DOWN WINDSHIELD -

- · Frameless design for maximum visibility

XP 1000 '17-20, CREW XP 1000 '17-20, CREW 1000 '20, 1000 '20

### HARD COAT POLY ANALY

Two venting options: fully sealed, flip-down or remove upper half for some protection with maximum ventilation

### » 2884139

XP 1000 '18-20, CREW XP 1000 '19-20, CREW 1000 '20, 1000 '20



### **FULL WINDSHIELD - POLY**

· Frameless design for maximum visibility

» 2883278

XP 1000 '17-20, CREW XP 1000 '17-20. CREW 1000 '20, 1000 '20

### **HALF WINDSHIELD - POLY**

• Deflects air flow from straight on, but still provides air flow in the cab

» 2883301

XP 1000 '17-20, CREW XP 1000 '17-20, CREW 1000 '20, 1000 '20

### **HARD COAT POLY WINDSHIELD WIPER & WASHER MOUNTING BRACKET**

• Required to use wiper on 2883266 or 2883300

» 2207624

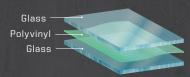
XP 1000 '17-20, CREW XP 1000 '17-20, CREW 1000 '20, 1000 '20



**REDUCE IN-CAB DUST SWIRL BY ADDING A REAR PANEL** 

19

### **REAR PANELS**



# GLASS 💯 POLY

- Superior optical clarity (automotive level)
- Scratch resistant
- Curved to fit, seals tightCold weather/ Heavy duty
- Lightweight, flexible, easy to store/remove
- Impact-resistant
- · Tight seal keeps out rain and dust

Hard Coat






AIRTIGHT GASKET SEAL













### REAR PANEL - SLIDING GLASS RI

- Sliding window provides ventilation, cab comfort and access to cargo in rear box
- » 2879015

XP 1000 '17-20, CREW XP 1000 '17-20, CREW 1000 '20, 1000 '20

RANGER PRO SHIELD

### LOCK & RIDE

REAR PANEL - GLASS TOP SELLER

- » 2879013
- XP 1000 '17-20, CREW XP 1000 '17-20, CREW 1000 '20, 1000 '20



## LOCK & RIDE REAR PANEL POLY POLARIS PURSUIT CAMO

- Strong, thick polycarbonate provides outstanding impact and scratch resistance
- Installs in contours of cab frame with 360° gasketing for outstanding protection, comfort, fit and finish
- Dot matrix screen printing allows for rear visibility
- » 2883774

XP 1000 '17-20, CREW XP 1000 '17-20, CREW 1000 '20, 1000 '20





- Strong, thick polycarbonate provides outstanding impact and scratch resistance
- Installs in contours of cab frame with 360° gasketing for outstanding protection, comfort, fit and finish
- » 2883773
- XP 1000 '17-20, CREW XP 1000 '17-20, CREW 1000 '20, 1000 '20



20

# THE BEST CAB COMPLETED

### **PREMIUM POLY DOORS POLY DOORS CANVAS DOORS KEY FEATURES** POWER WINDOW DOORS MANUAL CRANK WINDOW DOORS RANGER HUNTER DOORS RANGER CLEARVIEW DOORS ZIP WINDOW DOORS RANGER PRO SHIELD CAB SYSTEM PRO SHIELD PRO SHIELD WINDOW TYPE / VENTILATION GLASS / POWER GLASS / MANUAL CRANK NA / OPEN TOP GLASS / HINGED GLASS / HINGED CLEAR POLY / ZIPPED VISIBILITY UPPER UPPER UPPER UPPER UPPER + LOWER UPPER + PARTIAL LOWER STORAGE COMPARTMENT STANDARD STANDARD STANDARD AUDIO-READY / SPEAKER MOUNT STANDARD, PRE-WIRED STANDARD PREMIUM TPE LINER STANDARD STANDARD STANDARD COLORED ACCENT PANELS AVAILABLE IN BUTIT-IN FLOOR LIGHT. SPECIAL FEATURES COLORED ACCENT PANELS AVAILABLE DURABLE POLY CONSTRUCTION, POLARIS PURSUIT CAMO DURABLE POLY CONSTRUCTION COLORED ACCENT PANELS AVAILABLE AVAILABLE POLARIS PURSUIT CAMO MANUAL CRANK WINDOW HALF ZIP WINDOW POWER WINDOW RANGER HUNTER RANGER CLEARVIEW Tough clear poly shell extends from the bottom of the The ultimate door offering power A premium, door offering manual Provides lower protection Deliver nearly uninterrupted visibility and maximum Lightweight, durable protection with door until it meets the upper-hinged glass window. ambient lighting inside the cab. windows, switches mounted on the crank windows for airflow from the off-road with an adjustable zipper ventilation and see-through Premium Polaris Pursuit Camo pattern offers Tough clear poly shell extends from the bottom of the adjustment in the cab. door and built-in floor light. bottom panel. open-air experience. extensive camo coverage. door until it meets the upper-hinged glass window. Premium Doors come with Gloss Black Exterior Door Accent Panels, images shown with optional Exterior Door Accent Panels.



**GET UNMATCHED PERFORMANCE AND** THE BEST SEAL with the RANGER Pro Shield Cab System door line

🔾 360° **Gasket Seal** 

EASY TO CLEAN **TPE LINER** 

O BUILT-IN STORAGE

**AUDIO-READY** 

**VENTILATION OPTIONS** 







Manual Crank Window Doors Poly - Black 2882561



Half Doors -Poly 2882559



RANGER Hunter Doors -Polaris Pursuit Camo 2883229



RANGER ClearView Doors 2882901



Zip Window Doors -Canvas - Black 2882902

Zip Window Doors -Canvas - Polaris Pursuit Camo 2882903



EXTERIOR DOOR ACCENT PANELS

Manual Crank Window Doors -Rear - Poly 2883437



Half Doors -Rear - Poly 2883438



2883633



Rear 2883632

// Install easily with a single screw



Rear - Canvas - Black 2883634



Metallic /// FRONT 2882870-555

REAR 2883829-555 Polaris Pursuit Camo FRONT 2882870-587

REAR 2883829-587

Matte Sagebrush Green // =/// 2882870-685

2883829-566

2883829-685 Pearl White 2882870-566

Black Cherry // N/=1/1/ 2882870-756 2883829-756

Maroon Metallic 2882870-754 2883829-754

// Replace stock gloss black accent panels Red #N=W 2883499-342

> Sage Green 2883499-560 2883843-560

// Painted plastic and clear-coated for UV protection Military Orange Tan #N=W

Magnetic Gray 2882870-603

2882870-686

Rust ANSW 2882870-750

Suede Metallic 2882870-577

Matte Titanium #N#W 2882870-632

2883829-632 Sunset Red Metallic 2882870-520 2883829-520

// Comes as a pair Steel

Blue *- N=W-*2882870-765

2883829-765





### 8-VENT HEATER & **DEFROST SYSTEM**

PULSE

- Easily control the climate inside your cab
- · Helps defrost windshields and keeps you
- · Heat and fan dash-mounted controls
- Manual vents

» 2882753 XP 1000 ONLY

XP 1000 '18-19, CREW XP 1000 '19-20 » 2884066 / N=W 1000 DNLY

CREW 1000 '20, 1000 '20

NEED ADAPTER: 2884163 ON CREW 1000

» CREW HEATER ADAPTER KIT / 1000 ONLY 2884163

CREW 1000 '20

### **HEATED SEAT SYSTEM -**3 PASSENGER XP1000 ONLY

- · Increase your comfort in the colder months with heated seats
- Installs into stock seats
- » 2882905

XP 1000 '18-20, CREW XP 1000 '19-20 CREW: FITS FRONT SEATS ONLY



WINDSHIELD WIPER & WASHER SYSTEM NEW TOTAL STATE OF THE STATE O



» 2883974

XP 1000 '18-20, CREW XP 1000 '19-20, CREW 1000 '20, 1000 '20

### HARD COAT POLY WINDSHIELD WIPER & WASHER SYSTEM MOUNTING BRACKET

» 2207624

XP 1000 '17-20, CREW XP 1000 '17-20, CREW 1000 '20, 1000 '20 REQUIRED TO USE WIPER ON 2883266 OR 2883300





» 2882910

XP 1000 '18-20, CREW XP 1000 '19-20

### **NOISE REDUCTION SYSTEM**

XP 1000 '18-20, CREW XP 1000 '19-20, 1000 '20 PRO SHI

**CAB SEAL SYSTEM - 3 SEAT** 

• Included in all Premium and Poly Doors

FLOOR MATS - 3 SEAT

CREW XP 1000 '19-20, XP 1000 '18-20

CREW: FITS FRONT SEATS ONLY

» 2884247 / N=W 1000 ONLY

» 2882780 XP 1000 ONLY

CREW 1000 '20, 1000 '20

» 2883489

XP 1000 '18-20, CREW XP 1000 '19-20, CREW 1000 '20, 1000 '20 DESIGNED TO ATTACH TO THE REAR CLOSURE PANEL OF YOUR RANGER CAB, THE SOUND ABSORBING MATERIAL REDUCES UNWANTED NOISE FOR A QUIETER CAB

With Polaris PULSE it's easy to add all your electrical accessories. See P. 26 to learn more.







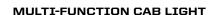


Red light is great for

Green light is perfect for navigating in the dark

Blue light is ideal for

niaht ridina



- · LED dome light provides white, red, green and blue lighting options
- Battery-operated. Recharges when the vehicle is on
- · Can be removed to use as a flashlight in and around your vehicle
- » 2882871

XP 1000 '18-20, CREW XP 1000 '19-20, CREW 1000 '20, 1000 '20

### REMOTE GARAGE DOOR OPENER BY HOMELINK®

· HomeLink\* technology allows you to control up to two garage doors

» 2882892

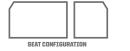
XP 1000 '18-20, CREW XP 1000 '19-20. CREW 1000 '20, 1000 '20

Requires Battery Connection Cable 2879685



### **POLARIS RANGER XP FULL-SIZE SEATSAVER®** - SPLIT BENCH SEAT XP1000 ONLY

- · Covers the back and bottom of seat
- » POLARIS PURSUIT CAMO 2883244-587
- » CARHARTT® BROWN 2883244-218
- » CARHARTT® GRAVEL 2883244-458 XP 1000 '18-20, CREW XP 1000 '19-20 CREW: FITS FRONT SEATS ONLY







- Ideal for plowing, hunting and nighttime utility work
- Break-away construction protects the light in areas with tight clearance
- · Mounted to the vehicle on the rear of the ROPS
- · Easily hinge the light up during use and hinge it down when in transit

• 15.2 m of illumination 360° around your vehicle

» 2883265

XP 1000 '18-20, CREW XP 1000 '19-20, CREW 1000 '20, 1000 '20

### REVERSE WARNING ALERT #\\| \| \| \| \|

» 2883246

XP 1000 '18-20, CREW XP 1000 '19-20, CREW 1000 '20, 1000 '20 AUTOMATICALLY ACTIVATED WHENEVER THE VEHICLE



» 2882764

XP 1000 '18-20, CREW XP 1000 '19-20, CREW 1000 '20, 1000 '20

### **LARGE REAR VIEW** MIRROR TOP SELLER

» 2879969

XP 1000 '17-20, CREW XP 1000 '17-20, CREW 1000 '20, 1000 '20

### **WIDE ANGLE REAR VIEW MIRROR**

· Large 6.4 x 35.6 cm adjustable convex mirrored surface gives you a full-spectrum view

XP 1000 '17-20, CREW XP 1000 '17-20, CREW 1000 '20, 1000 '20

25

RIDE COMMAND & AUDIO

3-SEAT & CREW

RANGER 1000 FAMILY

ELECTRICAL ACCESSORIES

Polaris PULSE is a revolutionary way to provide additional power locations on your vehicle, and makes adding electrical accessories a snap. Electrical accessories are easier to install on the roof, with

### ADD ELECTRICAL SYSTEM ACCESSORIES IN 4 EASY STEPS

P. 25

P. 28

P. 34

P. 50

STEP 2

designated routing areas and plug and play connections. Look for

► To identify Polaris PULSE ready accessories.

STEP 1		
CHOOSE A POLARIS PULSE READY ROOF	3-SEAT	CREW
Premium Roof - Poly - Polaris Pursuit Camo	2882913	2883277
Premium Roof - Poly - Black	2882912	N/A
Sport Roof - Poly - Black	2882911	2883274

THE FOLLOWING ACCESSORIES EASILY PLUG
INTO THE FACTORY INSTALLED POLARIS PULSE

8-Vent Heater & Defrost System, Heated Seats P. 24

**POLARIS PULSE UNDERHOOD BUS BAR -**

 If upgrading to more than three accessories attaching to the underhood PULSE location, replace 3-position Bus Bar with the Polaris PULSE Underhood Bus Bar - 6 Position

**UNDER THE HOOD:** 

Plow Controller

Light Bars

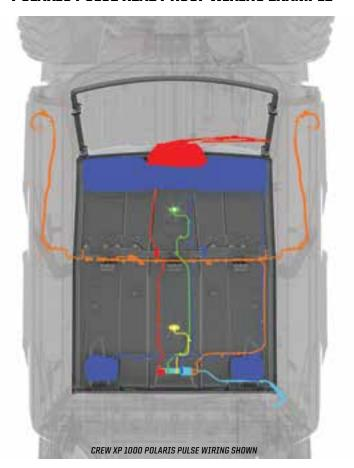
160 Watt, Waterproof AM/FM Bluetooth" Audio System

6 POSITION NEW 1000 ONLY

Horn

ADD THE POLARIS PULSE ROOF 6		3-SEAT	CREW	
Polaris PULSE Roof 6	2882904	Х	Х	

### **POLARIS PULSE READY ROOF WIRING EXAMPLE**



### **STEP 3** ADD ACCESSORIES

POWER WINDOW DOORS		3-SEAT	CREW
Power Window Doors - Poly - Black	2884338	х	Х
Polaris PULSE Wiring Harness - Crew Extension	2883231		х
WINDSHIELD WIPER & WASHER SYSTEM		3-SEAT	CREW
Windshield Wiper & Washer System	2883974	х	X
Polaris PULSE Wiring Harness - Crew Extension	2883231		х
AUDIO: VISOR AUDIO + REAR SPEAKERS		3-SEAT	CREW
300 Watt AM/FM, Bluetooth <sup>®</sup> Audio Visor with Four 16.5 cm Waterproof Speakers	2882888	х	X
Rear Overhead Speakers	2882876	х	Х
Polaris PULSE Wiring Harness - Crew Extension	2883231		х
AUDIO: DASH RADIO & VISOR SPEAKERS *		3-SEAT	CREW
160 Watt, Waterproof AM/FM Bluetooth" Audio System	2882750	х	Х
300 Watt Overhead Audio Visor Speakers	2882891	Х	Х

Crew Extension			
MULTI-FUNCTION DOME LIGHT		3-SEAT	CREW
Multi-Function Cab Light (Front) †	2882871	х	х
Polaris PULSE Wiring Harness - Crew Extension	2883231		х
<sup>†</sup> To add a Multi-Function Dome light for rear passengers, add an additional 2882871			

### $^{\star}$ The FM Frequency range is from 88 to 108 and only on the odds (i.e. 88.1, 88.3, etc.).

Polaris PULSE Wiring Harness

### **STEP 4** FINISHING TOUCH

CREW XP 1000 1000

CREW 1000

CONCEAL WIRING FOR A FINISHED, COMFORTABLE LOOK	3-SEAT	CREW
Premium Roof Liner	2882914	2883457



### EASILY ADD LIGHTING

With Polaris PULSE it's easy to add RIGID® and Pro Armor lighting to your RANGER, all LED Light bars listed on P. 50-51 are Polaris PULSE ready, making installation that much easier.

### POLARIS PULSE LIGHT BAR WIRING LOCATIONS

FRONT BUMPER // ROOF - FRONT MOUNTED
ROOF - REAR MOUNTED // \*CREW ROOF - REAR MOUNTED
PREDITIONS OF THE STREET OF

### 1 LIGHT WITH 1 SWITCH

• Polaris PULSE Wiring Harness - 1 LED Light Bar • 2883230

### **2** LIGHTS WITH **1** SWITCH

- Polaris PULSE Wiring Harness 1 LED Light Bar 2883230
- · Y-Harness · 2879860

### 2 LIGHTS WITH 2 SWITCHES

- Polaris PULSE Wiring Harness 1 LED Light Bar 2883230
- Polaris PULSE Wiring Harness 1 LED Light Bar 2883230

### **EXTENSIONS** FOR CREW

• Polaris PULSE Wiring Harness - 1 LED Light Bar - Crew Extension • 2883231


26

» 2884183

CREW 1000 '20, 1000 '20

27

### **WINCHES**



PRO HEAVY DUTY SERIES **TOP-OF-THE-LINE FEATURES** 



PRO HEAVY DUTY SERIES



I-IID HEAVY DUTY SERIES

NOT AVATI ARI F

ADD AUTO STOP UPGRADE » 2883454

> Works with 2882714 SYNTHETIC ROPE REQUIRED

WITH STEEL ROLLER FAIRLEAD

**INTEGRATED WIRING, MOUNT, PREASSEMBLED** 

**CUT STEEL GEARS & SEALED DRIVETRAIN** 

**SEALED PERMANENT MAGNET MOTOR** 

**HOOK WITH STRAP** 

I-IID HEAVY DUTY SERIES

### WHETHER HARD AT WORK OR ON THE TRAILS, ADD A WINCH TO ...

- GET THE JOB DONE RIGHT
- GET YOU ON YOUR WAY FASTER
- BE PREPARED FOR UNEXPECTED SITUATIONS

### **WHY POLARIS?**



TESTED 1,200+



OPERATES FULLY
SUBMERGED

**UPGRADE YOUR CONTROLS HD OR PRO HD WINCHES** 



**BUILT TO WITHSTAND -29°C** TEMPERATURES



**MILITARY** TESTED & APPROVED

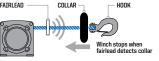
### ALL POLARIS ENGINEERED **WINCHES COME WITH:**

**FEATURES** 

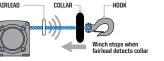


- 1. Set Dial to FREE SPOOL (N)
- 2. Set Dial to PULL (L) for Winch Mode
- 3. Set Dial to ROPE RECOVERY (H)





Stops winch at end of pull to prevent





- Lightweight & Easy to Handle
- · Superior Flexibility & Strength
- 15 m lona



WITH ALUMINUM FAIRLEAD



ADD SYNTHETIC ROPE » 2879187



**ADD WIRELESS REMOTE** » 2883455 Works with 2882714




### POWER CONTROLLER

· Control winch/plow

hydraulics from shift knob » 2883247

XP 1000 '18-20, CREW XP 1000 '19-20, CREW 1000 '20, 1000 '20 CONTROLS HYDRAULICS, DOES NOT CONTROL WINCH



Must order remote handle

REMOTE HANDLE » SOCKET 4017102 4013466



15 m range wireless remote interference-free operation



**XP 1000** '18-20 CREW XP 1000 '19-20 1000 '20 CREW 1000 '20



2,041 kg

2,041 kg

### REPLACEMENT PART

SYNTHETIC ROPE

2,041 kg » 2879188 » 2879187



2882710

2,722 kg

2882711

2882714

### **PROTECTION**



### **STANDARD BRUSHGUARDS**

### **HD BRUSHGUARDS**

PERFECT FOR: INCREASED PROTECTION AROUND LIGHTING AND FENDERS







- » REAR 2882529 » FRONT • 2882531
- Requires 2207941 with Ride Command XP 1000 '18-20, CREW XP 1000 '19-20, CREW 1000 '20, 1000 '20 FRONT BRUSHGUARD DOES NOT FIT HIGH LIFTER MODELS
- » RIDE COMMAND BUMPER ADAPTER: 2207941



» FRONT • 2884216

» REAR • 2884217

XP 1000 '18-20, CREW XP 1000 '19-20, CREW 1000 '20, 1000 '20 FRONT BRUSHGUARD DOES NOT FIT HIGH LIFTER MODELS

» OFF-ROAD JACK KIT: 2881201

### **ROCK GUARDS**





### **ROCK GUARD WITH STEP**

- · Reliable, hard-working protection for edges of vehicle
- Integrated step with boot scraper helps keep interior clean
- Mounts directly to the frame, instead of underneath, for maximum ground clearance
- Steel construction with black e-coat and durable black powdercoated finish

» 3-SEAT • 2882530

XP 1000 '18-20, 1000 '20

» CREW • 2883398

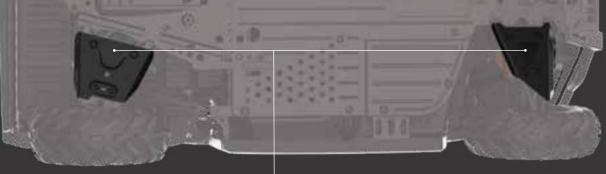
CREW XP 1000 '19-20, CREW 1000 '20

### FRONT BRUSHGUARD 1000 ONLY

- · Increased protection over stock bumper · Sturdy stamped steel and tube construction
- Integrated mounting positions for plow and winch accessories
- » 2884123

CREW 1000 '20, 1000 '20 ONLY FITS CAMO OR IN-MOLD MODELS





### **HMW A-ARM GUARDS**

- Strong, .64 cm thick, durable, lightweight HMW (high molecular weight) polyethylene construction helps protect against off-road impacts
- Molded specifically for the RANGER XP 1000 & 1000 front suspension for a sure fit and low-profile presence
- Easy bolt-on design with mounting hardware included
- » FRONT 2882784 XP 1000 '18-20, CREW XP 1000 '19-20, CREW 1000 '20, 1000 '20

» REAR • 2882787 XP 1000 '18-20, CREW XP 1000 '19-20, CREW 1000 '20, 1000 '20

# REVOLUTIONIZING THE OFF-ROAD **EXPERIENCE**



### **BUILD YOUR SOUND** WITH RIDE COMMAND

### STEP 1

ADD HEAD UNIT

**RIDE COMMAND** 2884072

### STEP 2 ADD MOUNT

2882872 XP 1000 '18-20 CREW 1000 XP '19-20

2884564

XP 1000 '19-20 CREW 1000 XP '19-20 WITH

### STEP 3

### **UPGRADE AUDIO**

A. OVERHEAD **VISOR SPEAKERS** 

2882891

HARNESS REQUIRED

2882904 CREW MODELS REQUIRE ADDITIONAL 2883231 **B. REAR OVERHEAD SPEAKERS** 

2882876



C. DOOR **SPEAKERS** 

CREW 1000 '20

OR

D. 25.4 cm MAXBOOST SUBWOOFER

NI=W

2884233 XP 1000 '19-20 CREW XP 1000 '19-20

WITH 900 WATT STATOR

OR

### **AUDIO DASH SPEAKERS**

2883956

**B. REAR OVERHEAD SPEAKERS** 



C. DOOR **SPEAKERS** 



AUDIO DASH SPEAKERS INCLUDE BUILT-IN FOUR CHANNEL AMPLIFIER (40-WATTS) AND TWO OFF-ROAD GRADE 13.3 cm SPEAKERS



all conditions

battery voltage

XP 1000 '18-20, CREW XP 1000 '19-20, CREW 1000 '20, 1000 '20

RIDE COMMAND 7" DISPLAY

• 7" High Bright Touchscreen visible in

· Displays critical vehicle information

Media player with built in AM/FM tunes

• Enhanced Group Ride capability to

track and share your ride

for fuel level, coolant temp and



Dedicated shortcut buttons for quick

• Bluetooth" and USB smart phone

· Front camera support for better

• Includes Plow Mode on XP 1000

models (see P. 44 for details)

'18-20 and CREW XP 1000 '19-20

visibility on and off trail

access to features

PÜLSE

### RIDE COMMAND MOUNT KIT

- Mount Ride Command seamlessly into the dash for perfect fit and finish
- · Comes with wiring harnesses needed
- Includes front camera

### » 2882872

XP 1000 '19-20, CREW XP 1000 '19-20, CREW 1000 '20, » 2884564

XP 1000 '19-20, CREW XP 1000 '19-20 WITH 900 WATT

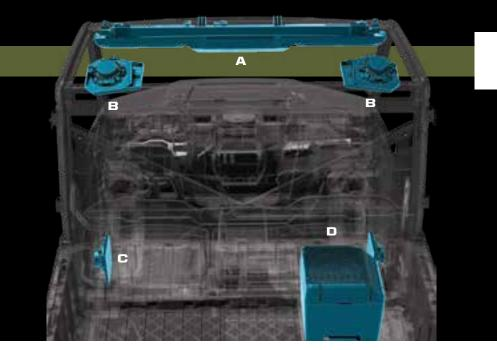


PULSE

DOWNLOAD THE RIDE COMMAND **MOBILE APP** 



MB Quart®, combined with Polaris, engineers Off-Road Grade Audio equipment that's proven to deliver the loudest, crispest sound in the harshest conditions. Rain, snow, mud, heat, cold, dust-ANY PLACE YOUR RANGER EXCELS, SO WILL YOUR AUDIO.



**MB**QUART**I**°

1000 FAMILY

CHOOSE A HEAD UNIT Control all aspects of your sound system. Choose what to listen to and how loud.



### 160 WATT, WATERPROOF AM/FM **BLUETOOTH** AUDIO SYSTEM

- All-in-one solution for giving your vehicle a performance-ready sound system
- USB input, Bluetooth® 4.0 compatible, Apple Control, AM/FM tune
- · Built-in four channel amplifier (40-watts x 4)
- · Two off-road grade 13.3 cm speakers with Titanium Dome Tweeters and Polypropylene Cones

### » 2882750

XP 1000 '18-20, CREW XP 1000 '19-20, CREW 1000 '20, 1000 '20



USE AS IS OR ADD ADDITIONAL SPEAKERS



### 300 WATT AM/FM, BLUETOOTH AUDIO VISOR WITH FOUR 16.5 cm WATERPROOF SPEAKERS

- One-step solution for off-road audio
- USB input. Bluetooth® 4.0 compatible. Apple Control, AM/FM tuner
- 300-Watt four channel amplifier (75 watts x 4)

XP 1000 '18-20, CREW XP 1000 '19-20, CREW 1000 '20, 1000 '20



4 16.5 cm coaxial speakers with Titanium

Dome Tweeters and Polypropylene Cones

Audio outputs to drive additional speakers

· 4 Accessory knocks outs

· Polaris PULSE Electrical System

COMES WITH OVERHEAD VISOR SPEAKERS (AT RIGHT) USE AS IS OR ADD ADDITIONAL SPEAKERS

### **ADD SPEAKERS - MIX AND MATCH**

Your RANGER is ready for work, but is it ready to entertain? From a simple two-speaker setup to a complete system - add speakers to BUILD IT YOUR WAY.



### STANDARD WITH VISOR STEREO

### **300 WATT OVERHEAD AUDIO VISOR SPEAKERS**

- Built-in 300-Watt amplifier (75-watt x 4 channels)
- Four 16.5 cm speakers located in the overhead
- Waterproof system for reliable power and sound quality
- » 2882891

XP 1000 '18-20, CREW XP 1000 '19-20, CREW 1000 '20, 1000 '20

# B OVERHEAD SPEAKERS

### **REAR OVERHEAD SPEAKERS**

- Two 16.5 cm rear roof mounted speakers with Titanium Dome Tweeters and Polypropylene Cones
- Waterproof system for reliable power and sound quality
- 2882876

XP 1000 '18-20, CREW XP 1000 '19-20, CREW 1000 '20, 1000 '20



### 16.5 cm WATERPROOF **DOOR SPEAKERS**

- Two 16.5 cm waterproof speakers with Titanium Dome Tweeters and Polypropylene Cones
- Easy install on manual or power window doors
- XP 1000 '18-20, CREW XP 1000 '19-20, CREW 1000 '20, 1000 '20



- Built-in 250-watt amplifier powering
- Fits RANGER XP 1000 with flip-up passenger seat
- » 2882890

### MAKE IT WORK

### VISOR STEREO HEAD UNIT

### **POLARIS PULSE ROOF 6**

VISOR SPEAKERS

- · Required with Visor Stereo (2882888)
- · Required to add Visor Speakers

XP 1000 '18-20, CREW XP 1000 '19-20, CREW 1000 '20, 1000 '20

### CREW MODELS

### **CREW EXTENSION**

- Required for all Crew models where Polaris PULSE Roof 6 Harness (2882904) is required.
- » 2883231

CREW XP 1000 '19-20, CREW 1000 '20



XP 1000 '18-20, CREW XP 1000 '19-20







WITH THE FLIP OF A LEVER, LOCK & RIDE PLUNGERS USE OUTWARD PRESSURE TO EXPAND FOR A SECURE FIT.







### **CARGO BED REAR** WINCH #N#W

- · Assists lifting heavy objects like hay bales or big game up into rear cargo bed
- 136 kg winch mounts high on rear cab frame
- Equipped with 4.6 m of premium synthetic rope
- · A Polaris PULSE ready accessory

XP 1000 '18-20, CREW XP 1000 '19-20, CREW 1000 '20, 1000 '20



### LOCK & RIDE FRONT BRUSHGUARD STORAGE RACK NINE

- Allows extra storage space in front of your vehicle
- · Accommodates a Polaris Northstar 28 L Cooler or similar sized items
- · Attaches and removes easily
- · Mounts to existing plow mounting points
- » 2883971

XP 1000 '18-20, CREW XP 1000 '19-20, CREW 1000 '20, 1000 '20



### LOCK & RIDE TONNEAU COVER ///41//

- · Protects items stored in cargo bed from the elements
- · HDPE construction on steel sub-frame can support up to 45.4 kg on top of cover
- · Molded storage area for Polaris Northstar 28 L Cooler
- · Convenient hinged middle panel for easy access
- Easy installation with Lock & Ride

XP 1000 '18-20, CREW XP 1000 '19-20, CREW 1000 '20, 1000 '20



### TIP-DOWN HEADACHE RACK

- · Rack tips down for additional storage solutions with space below and multiple tie-down points
- $\bullet$  Lightweight and heavy-duty rack protects the cab of your RANGER and lets you haul even more
- » 2881531

XP 1000 '17-20 CREW XP 1000 '17-20 CREW 1000 '20 1000 '20





### **BED EXTENDER/DIVIDER**

- Extend or divide the cargo box
- Installs in any location in the box
- · Multiple tie-down points available to secure cargo

XP 1000 '18-20, CREW XP 1000 '19-20, CREW 1000 '20, 1000 '20



### LOCK & RIDE

### **CARGOMAX SYSTEM**

- · Comes standard with a support bar that ties the two sides together
- Designed to attach to the Lock & Ride Tip-Down Headache Rack
- for additional support and three-sided containment
- · Adjustable utility hooks provide more options for hanging tools, cords or gear

XP 1000 '17-20, CREW XP 1000 '17-20, CREW 1000 '20, 1000 '20



### FRONT HOOD STORAGE RACK

- Front curve helps keep cargo in place when traveling
- · Provides additional protection
- Fully integrated pivots to gain under-hood access
- Requires Bumper Adapter 2207941 with Ride Command

XP 1000 '18-20, CREW XP 1000 '19-20, CREW 1000 '20, 1000 '20

## **75+ COMBINATIONS TO MAKE IT YOUR OWN**

With a full line of Lock & Ride accessories, you can haul more and do more. Use the chart below to see what combinations work together.

STORAGE MATRIX XP 1000/ 1000 570 FULL-SIZE	RS LOCK & PIDE CCT Tip-Down Headache Rack	88 LOCK & PIDE CargoMax System	Red Extender/Divider	LOCK & PILDE Storage Box	LOCK & PIDE LOCK & PIDE Bed Rails	COCK & PIDE TOOI Rack	Japones v xoon Mire Spooler	SS Lock & Pilos 60.2 Chainsaw Mount	Cox same 6 60 Gallon Boomless 6 Utility Sprayer	88 Cargo Bed Rear 125 winch #1/14//#	RS LOCK CHIDS ENTRY PUSHQUARD Storage Rack NAW	Tonneau Cover NAW	Cargo Bed Mat
LOCK & RIDE Tip-Down Headache Rack 2881531		/	/	<b>/</b>	/		/	<b>/</b>	/		/		<b>/</b>
LOOK & RIDE CargoMax 2882177	V			2							/		<b>/</b>
LOCK & RIDE Bed Extender/ 2882752	<b>/</b>			/		<b>/</b>	<b>/</b>	<b>/</b>		<b>/</b>	<b>/</b>		<b>/</b>
LOCK & RIDE Storage Box 2883279	<b>/</b>	1	>		1	<b>/</b>	<b>/</b>	/		<b>/</b>	<b>V</b>		<b>/</b>
LOCK & RIDE Bed Rails 2881532	/			<b>/</b>		>				<b>/</b>	<b>V</b>		<b>V</b>
LOCK & RIDE Tool Rack 2881533			/	<b>/</b>	<b>√</b> 3		<b>/</b>	~		<b>/</b>	<b>V</b>		<b>/</b>
LOCK & RIDE Wire Spooler 2882157	<b>/</b>		/	<b>/</b>		<b>/</b>		>	/	<b>/</b>	<b>V</b>		<b>V</b>
Chainsaw Mount 2879354	<b>/</b>		/	<b>/</b>		<b>/</b>	<b>/</b>		/	<b>/</b>	<b>V</b>		<b>/</b>
GO Gallon Boomless 2879799 Utility Sprayer	<b>/</b>						<b>/</b>	<b>/</b>		/	<b>V</b>		<b>V</b>
Cargo Bed Rear Winch NEW 2884215			/	<b>/</b>	~	<b>/</b>	<b>/</b>	~	/		/		
Front Brushguard Storage Rack 2883971	<b>/</b>	/	/	<b>/</b>	/	<b>/</b>	/	<b>/</b>	/	<b>/</b>		<b>&gt;</b>	<b>'</b>
Tonneau Cover 2884218											<b>/</b>		<b>'</b>
Cargo Bed Mat 2882751	~	<b>/</b>	<b>V</b>	<b>/</b>	<b>V</b>	~	<b>V</b>	<b>/</b>	<b>V</b>	<b>/</b>	<b>V</b>	~	

<sup>1</sup> Storage box at front of cargo box if not used with Tip-down Headache Rack <sup>2</sup> Storage box at front of cargo box <sup>3</sup> Tool Rack at front of cargo box

# 3.8 cm x 4.6 m 2495 kg RATCHET STRAP

### LOCK & RIDE QUICKSTRAP

- The quickest and most secure
- Sold as a pair
- » 2882187 ALL COOLERS, RANGER CARGO BOXES

### LOCK & RIDE D-RINGS

- The most versatile Lock & Ride accessory add as many as you need to secure your cargo with bungee cords or straps
- » 2881545
- ALL RANGER CARGO BOXES

- Heavy duty webbing
- 2,495 kg Maximum Load / 831.4 kg Working Load
- 2 Pack
- » 2884031

### 5.1 cm x 6.1 m 4536 kg RATCHET STRAP

- Heavy duty webbing
- 4,536 kg Maximum Load / 1,497 kg Working Load
- Floating D-Rings & Double J-Hooks
- » 2884032

3-SEAT & CREW

1000 FAMILY

3-SEAT & CREW

### **STORAGE**

### LOCK & RIDE

### **CHAINSAW MOUNT**

- Can be secured to the outside of the bed wall so your chainsaw is within reach at all times
- » 2879354
- XP 1000 '17-20, CREW XP 1000 '17-20, CREW 1000 '20, 1000 '20



### LOCK & RIDE

227 L BOOMLESS UTILIT SPRAYER XP1000 ONLY

» 2879799

XP 1000 '17-18, CREW XP 1000 '17-18



### **BED ESSENTIALS**

### FIRE EXTINGUISHER HOLDER

- Only holds a 8.3 cm diameter extinguisher
- Quick release strap allows for easy use
- » 2882158
- XP 1000 '17-20, CREW XP 1000 '17-20, CREW 1000 '20, 1000 '20



### RIDE & REPAIR ESSENTIALS KIT

» 2881207 ALL RANGER MODELS



### **ELECTRONIC CARGO** BOX LIFT NEW

» 2884141

XP 1000 '18-20, CREW XP 1000 '19-20.



### **CARGO BED MAT**

- Non-slip surface to better secure loads and keep cargo bed clean
- » 2882751

XP 1000 '18-20, CREW XP 1000 '19-20,



### **TOW & HAUL**



### **TRAILER BALLS**

- » 5 cm WITH 1.9 cm SHANK 2877603
- » 4.8 cm WITH 1.9 cm SHANK



5 cm BALL MOUNT

» 5 cm RECEIVER 2875320



3:1 HITCHES

- » 3 cm x 3 cm RECEIVER 2830523
- » 4.8 cm REPLACEMENT BALL 2830524

ALL RANGER MODELS



### FRONT MOUNT RECEIVER HITCH

- Standard 5 cm receiver mount bolts directly to the frame
- UTV attachment works with Polaris bumpers
- Rated at 45.4 kg tongue weight and 453.6 kg towing
- » 2882782

XP 1000 '18-20, CREW XP 1000 '19-20, CREW 1000 '20, 1000 '20



### **TASK-SPECIFIC TOOLS**



### LOCK & RIDE TOOL RACK

- Attach on the inside or outside of the cargo bed
- » 2881533

XP 1000 '17-20, CREW XP 1000 '17-20, CREW 1000 '20, 1000 '20



### LOCK & RIDE SPARE TIRE CARRIER KP 1000 ONLY

- · Be ready for an unexpected flat with a spare that's conveniently along for the ride
- » 2881529

XP 1000 '17-20, CREW XP 1000 '17-20, CREW 1000 '20, 1000 '20

### **ORGANIZE & PROTECT**



### LOCK & RIDE STORAGE BOX

- Enough room to store all the tools you need to get the job done
- · Internal organizational dividers keep gear from rolling around
- · Easily detaches from vehicle
- » 2883279

XP 1000 '17-20, CREW XP 1000 '17-20, CREW 1000 '20, 1000 '20

# **DO MORE**

COOLERS SEE P. 40



HUNT SEE P. 42



**COLD WEATHER** 

SEE P. 44



LIGHTING SEE P. 50





# GRIZZLY TESTED. POLARIS APPROVED.

This cooler is IGBC-approved, meaning it withstands the power expended by a typical grizzly bear if it was trying to get inside.

Seriously, there are experts who know what a grizzly is capable of doing, and they certify our coolers can take it.

POLARIS NORTHSTAR COOLERS CAN SURVIVE JUST ABOUT ANYTHING -

FROM EXTREME HEAT TO A NASTY TUMBLE OFF A VEHICLE.

28, 57 & 99 LITER FEATURES

\* P&LARIS

NORTHSTAR













99 LITER

» GRAPHITE • 2883426 » DESERT • 2883392



57 LITER » GRAPHITE • 2883425

» DESERT • 2881259



» GRAPHITE • 2883424 » DESERT • 2881315

14 LITER





19 LITER SOFTSIDE

» GRAPHITE • 2883390

### FSSENTIAL ACCESSORIES SO VOLID COOLED WORKS AS HARD AS VOLLDO

ESSENTIAL ACCESSO	INTEG OU LOI	DK COOLEK WORK	II GA UMAN GA G	טט טט			
COOLER ACCESSO	DRIES	99 LITER	57 LITER	28 LITER	DC	N'T FORGET THESE ACCESS	DRIES
	WIRE BASKET	2883648	2882185	2882438	O POLITOR	_	
	<b>DIVIDERS</b> Doubles as cutting board	2883468 COMES WITH ONE DIVIDER  1 way to partition	2882184 COMES WITH TWO DIVIDERS  2 ways to partition	2882186 COMES WITH ONE DIVIDER  1 way to partition	TUMBLERS  * 887 mL • 2883394  * 591 mL • 2883393	LOCK & RIDE QUICKSTRAP  » 2882187  ALL COOLERS AND POLARIS RANGER CARGO BOXES	BOTTLE OPENER  » 2882183  ALL COOLERS
	SEAT CUSHION	NOT AVAILABLE	2882179	2882507		RANGER CARGO BOALS	
F 1 6	WHEELS	<b>■N∃₩</b> 2883967	2882180	NOT AVAILABLE			



### KOLPIN RHINO GRIP° PRO

ALL RANGER MODELS (EXCEPT 150)

KOLPIN RATCHETING RHINO GRIP®

ALL RANGER MODELS (EXCEPT 150)



KOLPIN RHINO GRIP® XL DOUBLE

» 2884108

ALL RANGER MODELS (EXCEPT 150)



KOLPIN RHINO GRIP® XL

» 2881574

ALL RANGER MODELS (EXCEPT 150)

KOLPIN RHINO GRIP® PRO REPLACEMENT RUBBER STRAPS

» 2884109

RHINO GRIP° PRO

KOLPIN RHINO GRIP® XL REPLACEMENT RUBBER STRAPS

» 2881621

RHINO GRIP° XL

THANKS TO OUR PARTNERS. We would like to thank our partners Browning® and Mathews® for helping to deliver a successful and safe off-road experience when out in the field.



### Polaris is proud to partner with Kolpin® Outdoors, an industry leader in off-road accessories and the premier name in gun boots and mounts. If you need to secure a firearm or a pop-up blind while riding, simply attach the auto-latch mount and choose your case.

KOLPIN STRONGHOLD® SYSTEM

IDEAL FOR SECURE TRANSPORT OF SCOPED RIFLES AND SHOTGUNS

**OUTDOORS** 

PROTECT THE GEAR YOU NEED



LOCK & RIDE KOLPIN

Provides a quick and secure attachment point

» DOUBLE BOOT MOUNT • 2883970 » SINGLE BOOT MOUNT • 2884106

STRONGHOLD' AUTO-LATCH DOUBLE BOOT MOUNT

**STEP 2** CHOOSE YOUR BOOTS

LIVE THE LIFE YOU LOVE.



KOLPIN STRONGHOLD GUN BOOT® XL

132 L x 9.5 W x 26.7 cm H

(2883970 or 2884106)

» 2882430

GUN BOOT® L

» 2882426

(2883970 or 2884106)

KOLPIN STRONGHOLD

• 132 x 12 x 23.5 cm H

KOLPIN STRONGHOLD® ICE AUGER / POP-UP **BLIND BOOT** 

• 116.8 L x 31.8 cm W

» 2882427

(2883970 or 2884106)

KOLPIN STRONGHOLD **ICE ROD BOOT** 

99 x 47 x 15.2 cm H

» 2882428

(2883970 or 2884106)



### CARGO BED REAR WINCH NEW

SECURELY PROTECT THE ESSENTIALS

WHEN ON THE TRAIL.

- 136 kg winch mounts high on rear cab frame

Assists lifting heavy objects like hay bales or big game

- Equipped with 4.6 m of premium synthetic rope
- A Polaris PULSE ready accessory


XP 1000 '18-20, CREW XP 1000 '19-20, CREW 1000 '20, 1000 '20



### LOCK & RIDE GUN RACK 6

- · Adjustable to store guns at an angle or vertical (shown at angle)
- · Holds 6 rifles or shotguns securely with soft rubber v-arips
- · Stock is secured in place with a soft molded rubber inlay along the bottom of the rack
- · Rack can be adjusted into 3 positions based
- » 2882159

XP 900 '13-19, XP 1000 '17-20, CREW XP 900 '14-19, CREW XP 1000 '17-20. CREW 570 FULL-SIZE '18-20. CREW 1000 '20, 570 FULL-SIZE '17-20, 1000 '20



### **IN-CAB GUN MOUNT**

- · Gives you instant gun access in the field
- Mounts securely to the floor and adjusts up to 45° forward
- · Robust, molded gun butt holder at base
- · Quick-release barrel straps
- Easily removable
- Accommodates scope-equipped rifles
- » 2883263 XP 1000 '18-20, CREW XP 1000 '19-20, CREW 1000 '20, 1000 '20

XP 900 '13-19, XP 1000 '17-18, EV LI ION '16-18, EV '15-20, CREW



### **POLARIS PURSUIT CAMO SxS FIELD COVER**

- Full-coverage camo print cover hides your
- Lightweight material protects your RANGER
- » 2882160

ALL 3-SEAT & 2-SEAT RANGER MODELS

### **GET READY FOR WINTER**

with plows and tracks. See P. 46 for plow details.

# INTRODUCING **POLARIS PLOW MODE**

COLDWEATHER

SEE

P. 32

**EXCLUSIVE TO RANGER XP 1000 RIDE COMMAND FOR 2020** 

**RIDE COMMAND 7"** DISPLAY NEW

XP 1000 '18-20. CREW XP 1000 '19-20.

PLOW MODE FUNCTIONALITY DOES NOT CONTROL HYDRAULIC LIFT AND ANGLE



### NEW



PLOW IS AUTOMATICALLY LOWERED WHEN SHIFTING INTO LOW



PLOW IS AUTOMATICALLY RAISED WHEN SHIFTING INTO REVERSE



Polaris Exclusive optimized hub geometry that minimizes feedback

BACK DRAG MODE ALLOWS FOR PULLING SNOW AWAY FROM BUILDINGS

### PROSPECTOR PRO® TRACK MOUNTS

- $\boldsymbol{\cdot}$  Install this track system mounting hardware in place of tires and wheels. Tracks sold separately

XP 1000 '18-20, CREW XP 1000 '19-20, CREW 1000 '20, 1000 '20 DOES NOT FIT HIGH LIFTER MODELS

- » 2880071
- CREW 570-4 '15-20, 570 '14-20, 500 '17-20

XP 900 '13-19, XP 1000 '17, CREW XP 900 '14-19.

### PROSPECTOR PRO® TRACK

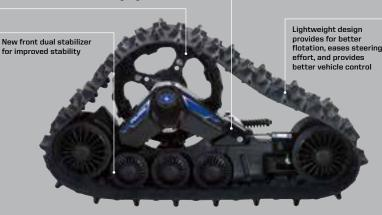
XP 900 '18-19, XP 1000 '18-20, CREW XP 900 '18-19, CREW XP 1000 '18-20, CREW 1000 '20, 1000 '20 DOES NOT FIT HIGH LIFTER MODELS

XP 900 '13-18, XP 1000 '17, EV '14, CREW XP 900 '14, CREW 570-4 '14-20, 570 '14-20, 500 '17-2

If using Glacier® Pro Plow System with tracks, Track Plow Extension is required (2889267)

### POLARIS-SPECIFIC GEARING PROVIDES 1:1 RATIO TO:

- · Minimize track slip, providing better climbing
- · Improve top speed over prior models by
- Reduce operating RPM for a quieter ride
- · Improve driveline durability, which allows vehicle to run at a lower RPM, decreasing engine wear



For year-round use, Polaris recommends the use of Intake Update Kit (2880673) on any Ranger XP 900 '13-19, RANGER XP 1000 '17, RANGER XP 900/1000 CREW '14-18 with tracks installed. To keep intake system working optimally, this kit pre-filters out fine snow and dust.



### **FEATURES**

- · Fits 1-2 people
- · 2.46 square meter
- · Set up dimensions: 170.2 L x 151.1 W x 199.4 H cm
- · Cover included
- · 2 top sealable vents
- Front entry door with dual coil zippers
- · 2 sewn-in TPU crack resistant windows
- · Insulated corners for complete coverage
- Interior draft skirt with extra-long perimeter



XP 1000 '17-20. XP 900 '13-19. CREW XP 1000 '17-20, CREW XP 900 '15-19 CREW 1000 '20,



LOCK & RIDE **Polaris XT Pro Lodge** by **Otter** 

CREW 570 FULL-SIZE '18-20.

» 2882199

VEHICLE WITH TRACKS WILL REDUCE SITTING SPACE IN HOUSE SLIGHTLY





















**OUTER SHELL** Provides outstanding wind

and light blocking capabilities

## **INNER LINING**

The full thermal guilted inner shell provides higher lofting while locking in heat and virtually



LIGHTWEIGHT Oversized square tube aluminum frame with anodized receiver tubes and ultra-glide operation





"The full-thermal Otter" Ice House from Polaris sets up in minutes, is spacious enough for two anglers to fish in comfort and stows quickly on the back of your RANGER. It is the premium shelter solution for ice anglers that rely on their Polaris RANGER for mobility out on the ice."

James Holst, InDepth Outdoors

Otter\* is a registered trademark of Otter Outdoors, LLC

REMOVAL A robust frame and tough

plow frame, giving you the

easiest attachment.

STEP 4

BLADES

2880270

2880269

2880268

2880270

2880269

183 cm Steel

168 cm Polv

168 cm Steel

183 cm Steel

168 cm Poly

168 cm Steel 2880268

### PLOW MARKER PLOW LINK

»Choice of

poly or steel

GLACIER® PRO HD »183 cm OR 168 cm Blades

STEP 3

2880266

2879227

2880266

2879227

**HYDRAULICS** 

**Power Controller** 

**Hydraulic Angle System** 

Required for hydraulic components

Hydraulic Angle System

» 152 cm • 2871806

**Power Controller** Required for hydraulic components

SELECT PLOW CONFIGURATION

168 cm STEEL BLADE

STEP 2

FRAME

2880260

**Track Extension** 2880267

Replacement **Shear Pin** 

» 168 cm • 2879867

» HD 168 cm • 2879868

2205527

» 2872726

WINCH

2882238

2882238

Polaris PRO HD 2,041 kg Winch

Polaris PRO HD 2,041 kg Winch

· Helps driver monitor » 2204974

Sold in pairs

plow blade position

\*GLACIER RB PLOW SYSTEM

HYDRAULIC CONTROL FOR EXTREME

A robust frame and tough blades, combined with a convenient hydraulic angle system. allow your Glacier® Pro HD to move serious snow while you remain comfortable.

Thanks to Lock & Ride technology, the Pro HD comes standard with a convenient

kickstand attachment to the plow frame, giving you the easiest attachment.

3-SEAT & CREW GLACIER® PRO HD »183 cm Blades »Choice of poly or steel »Hydraulic lift & angle system option



	STEP 1 SELECT A MOUNT	STEP 2 SELECT A FRAME	STEP 3 SELECT PLOW CONFIGURATION	)N	STEP 4 SELECT A BLADE
MODELS	MOUNT	FRAME	HYDRAULICS	WINCHES	BLADES
XP 1000 '18-20 CREW XP 1000 '19-20	Not Required Integrated into	2883255	Hydraulic Lift System 2883410	Polaris PRO HD 2,722 kg Winch 2882710	<b>183 cm Poly</b> 2879317
1000 '20 1000 '20 CREW 1000 '20	Factory Bumper	Track Extension 2879871	<b>Hydraulic Angle System</b> 2883409	<b>Polaris PRO HD 2,041 kg Winch</b> 2882711	<b>183 cm Steel</b> 2879874
		Replacement T Shear Pin 2204829	Power Controller Required for hydraulic components 2883247	Power Controller Winch Adapter 2884159	
XP 900 '13-19 CREW XP 900 '13-19	2879106	Glacier® PRO HD Kickstand System 2207382	<b>Hydraulic Lift System</b> 2879220	<b>Polaris PRO HD 2,722 kg Winch</b> 2882237	<b>183 cm Poly</b> 2879317
			<b>Hydraulic Angle System</b> 2879224	Polaris PRO HD 2,041 kg Winch 2882236	<b>183 cm Steel</b> 2879874
			Power Controller Required for hydraulic components 2879227		

### SELECT **ACCESSORIES**

**PLOW BLADE** SNOW DEFLECTOR

» 183 cm • 2858541

» 168 cm • 2879866

» 152 cm • 2871808

**HEAVY DUTY SNOW** PLOW DEFLECTOR

» 183 cm • 2884160

QUICK RELEASE SKID SHOES

· Hardened steel for industrial strength

quality when using a plow on strut or A-arm vehicles

» 2872655

### COIL SPRING

· Keep the front end of the vehicle up and improve ride

SPACER

» PRO HD • 2205071

2-SEAT & CREW

MODELS

**570 FULL-SIZE** '16-20

**570/500/ETX** '10-20

**LI-ION EV & EV** '15-20

CREW 570 '10-20

**WEAR BARS** 

Protect your plow

blade and minimize

wear on the actual

blade by installing

**CREW 570 FULL-SIZE** '16-20

**570 FULL-SIZE & CREW** 

168 cm POLY BLADE

» 183 cm • 2204976

STEP 1

MOUNT

2880261

\*GLACIER HD

PLOW SYSTEM


MAKE QUICK WORK OF

# THE SMALLER JOBS

a major snowfall can be the highlight of your week. With a robust frame, beefy poly and steel blade options, convenient Lock & Ride mounting and dismounting and amazing value, Glacier® HD is a great choice in the dead of winter.

### 3-SEAT & CREW GLACIER® HD »183 cm OR 168 cm Blades »Choice of poly or steel »Manual angle system standard







### **BLADE MATERIAL**

Durable poly and steel blades are designed to push more. Choose a steel blade for longevity and increased rigidity or a lightweight non-stick, poly blade that's easier on plowing surfaces.

STEP 1 SELECT A MOUNT	STEP 2 SELECT A FRAME	STEP 3 SELECT A LIFT METHOD	STEP 4 SELECT A BLADE
MOUNT	FRAME	WINCHES	BLADES
Not Required Integrated into	2882927	<b>Polaris HD 2,041 kg Winch</b> 2882714	<b>183 cm Steel</b> 2880270
Factory Brushguard	Replacement Shear Pin		<b>168 cm Poly</b> 2880269
	2205527		<b>168 cm Steel</b> 2880268
2879106		Polaris HD 2,041 kg Winch	<b>183 cm Steel</b> 2880270
		2001001	<b>168 cm Poly</b> 2880269
			<b>168 cm Steel</b> 2880268
	MOUNT  Not Required Integrated into Factory Brushguard	SELECT A MOUNT  MOUNT  FRAME  Not Required Integrated into Factory Brushguard  Replacement Shear Pin 2205527	SELECT A MOUNT  SELECT A FRAME  SELECT A LIFT METHOD  WINCHES  Not Required Integrated into Factory Brushguard  Replacement Shear Pin 2205527  SELECT A LIFT METHOD  WINCHES  Polaris HD 2,041 kg Winch 2882714

### **SELECT ACCESSORIES**

### WEAR BARS

• Protect your plow blade » 183 cm • 2204976 and minimize wear on the actual blade by installing Wear Bars

» 168 cm • 2879867

» 152 cm • 2871806

» HD 183 cm • 2879875

DEFLECTOR

» 183 cm • 2858541 » HD 168 cm • 2879868 » 168 cm • 2879866

PLOW BLADE SNOW

» 152 cm • 2871808

DEFLECTOR NEW

» 183 cm • 2884160

**HEAVY DUTY SNOW PLOW** 

### 2-SEAT & CREW 570 FULL-SIZE & CREW

GLACIER® HD

»168 cm Blades »Choice of poly or steel



	STEP 1 SELECT A MOUNT	STEP 2 SELECT A FRAME	STEP 3 SELECT A LIFT METHOD	STEP 4 SELECT A BLADE
MODELS	MOUNT	FRAME	WINCHES	BLADES
<b>570 FULL-SIZE</b> '16-20 <b>CREW 570 FULL-SIZE</b> '16-20	2879105	2882927	<b>Polaris HD 1,588 kg Winch</b> 2881669	<b>168 cm Poly</b> 2880269
		Replacement Shear Pin 2205527		<b>168 cm Steel</b> 2880268
<b>570/500/ETX</b> '10-20 <b>CREW 570</b> '10-20	2879105		<b>Polaris HD 1,588 kg Winch</b> 2881669	<b>168 cm Poly</b> 2880269
LI-ION EV 8 EV '15-20			L001003	<b>168 cm Steel</b> 2880268

### **COIL SPRING SPACER**

 Keep the front end of the vehicle up and improve ride quality when using a plow on strut or A-arm vehicles

» 2872655

### QUICK RELEASE SKID SHOES

- · Helps prevent blade wear
- · Hardened steel for industrial strength
- » PRO HD 2205071

### PLOW MARKER

- · Helps driver monitor plow blade position
- · Sold in pairs
- » 2872726

GLACIER® PLOW LINK

**OPTICS** 



### **MOUNTS PERFECTLY**

Designed for your Polaris Engineered bumper, roof or other mounting point.

### MAX PERFORMANCE Validated to work as hard as your machine does.

### **DOESN'T OVERTAX** Trust it to work when you need it to.

**COMBO** 

# PRO ARMOR

### **EXCLUSIVE OPTICS**

RIGID® lights are driven by Aluminum PCB Smart Boards™, 6063-T5 aircraft aluminum extruded housings and Tiger Drylac® UV protection polyester powdercoating.

OPTICS

BEAM

LIGHT ANGLE

DRIVING SPEED

RECOMMENDED

MOUNTING

TERRATN &

RIDING STYLE

**ACCENT** 

AII

Diffused glow

Low/Wheel well

Added style &

personalization in

any terrain

ACCENT

RIGID® lights feature impactresistant polycarbonate lenses for a 100% water/dustproof seal.

LIGHT BAR TYPES

**ADVANCED** 

**TECH** 



### **SR-SERIES PRO**

Sleek, powerful, low-profile (under 5 cm tall). Lights extreme distances with low energy usage. Available in 25 cm & 81 cm



### **D-SERIES PRO**

Compact to fit almost anywhere with high output and low energy usage. Available in Driving, Flood & Spot

### RUGGED CONSTRUCTION

Pro Armor lights are designed to be big and beefy with an aggressive style all their own, and housed in IP67 marinegrade rated UV polyester powder coating.

### MASSIVELY BRIGHT

Pro Armor builds bright lights designed for any riding experience. All that power is directed through heat dissipating aluminum for streamlined heat management.



### **DUAL-ROW LED LIGHT BARS**

The most spread and farthest illumination downrange. Easy to mount.

Available in Cube, 25 cm, 50 cm 8 76 cm



### **SINGLE-ROW LED LIGHT BARS**

Powerful, compact, low-profile light bars with sleek look

Available in 28 cm, 84 cm & 102 cm



### **CUBE LED LIGHTS**

Small size allows mounting in strategic locations for added lighting. Available in Flood & Spot

## OPTICS 1200 m

LIGHT BAR OPTIONS



BUILD

VISION

Consider the Optics,

Angle & how you will

use your vehicle to

or set of lights.

choose the right light

YOUR



Slow

Extra-wide

All points

All riding & utility



25'/10°)

Medium to fast

Inner spot & outer flood

All points

All riding & utility

**SPOT** 

SPOT (10°)

Fast

Concentrated/Long

High points

Trail & tight

(25°/10°)

**FLOOD** 

Medium

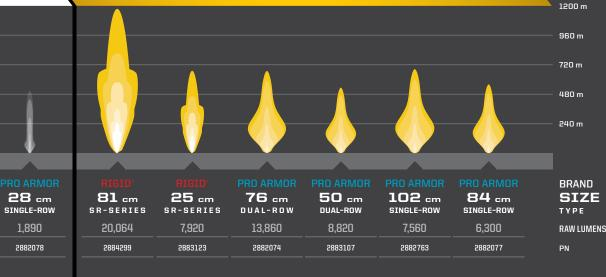
Wide/Shorter

Low &/or rear

Wide-open terrain

or trails & utility





### ADD A HARNESS TO MOUNT YOUR LIGHTS

		LIGHT BAR SET-UPS	
MODEL	1 LIGHT IN 1 LOCATION ON 1 SWITCH	2 LIGHTS IN 2 LOCATIONS ON 1 SWITCH	2 LIGHTS IN 2 LOCATIONS ON 2 SWITCHES
2014-2020 ALL MODELS EXCEPT XP 1000 '18-20, CREW XP 1000 '19-20, 1000 '20 & CREW 1000 '20	A Requires Battery Connection Cable LIGHT BAR HARNESS 2882209	A Requires Battery Connection Cable LIGHT BAR HARNESS 2882209 Y-HARNESS 2879860	A Requires Battery Connection Cable LIGHT BAR HARNESS (x2) 2882209
XP 1000 '18-20, CREW XP 1000 '19-20, 1000 '20 & CREW 1000 '20	SEE PAGE 27 FO	DR MEDICAL SILLE WIRIN	G CONNECTIONS

IF INSTALLING REAR FACING LIGHT ON CREW MODELS, USE 2883854

### 1 LED LIGHT BAR WIRING HARNESS -**REAR FACING CREW EXTENSION**

CREW XP 1000 '19-20, CREW 1000 '20

### **A** BATTERY CONNECTION CABLES 3-SEAT & CREW 2-SEAT & CREW

» 3-SEAT • 2879388

CREW • 2879685

CREW XP 900 '14-19, CREW XP 1000 '17-18

» 2-SEAT • 2879990 XP 900 '13-19, XP 1000 '17-18 570 '15-20, 500 '17-20 » CREW • 2880929 CREW 570-4 '15-20, 570 '15-20,



P. 25



KNOW YOUR TERRAIN



FOR WORK. Pro Armor Utility Tires are built to provide exactly what you need for your application. Need a high-kilometer work horse? We've got it. Need a turf-friendly tire with low-impact? We've got those too. Looking for the most extreme puncture resistance? Check.

"We use our RANGER every day around the farm. We put the Pro Armor HARVESTER Tires on last fall, We love them! We have received better traction as well as a gentler and quieter ride compared to the stock tires whether around the yard or out to the fields. They are so gentle on the lawn; we don't worry about driving the kids anywhere around the farm. We've had them on for a year and can't even see wear and tear, these are the best tires for my RANGER."

- BOB S., BARRON, WISCONSIN

PRO ARMOR **HARVESTER** THAIL THAIL



PRO ARMOR **PRESERVE** CK OF TRAIL



PRO ARMOR XD-K XX 企 繁 SNOW



### PICKING THE RIGHT UTILITY TIRE

UTILITY FEATURE	HARVESTER	PRESERVE	XD-K
8,047 Kilometer Rated Long life and performance	X	X	
10-Ply Rated Higher ply ratings means added protection	X	X	X
Low Impact Tread Easy on soil		X	
<b>Heavy Duty Tread</b> Aggressive tread pattern for all day work on farms or ranches	X		X
Turf-Friendly Easy on grass and farm yard	X	X	
Aramid Fiber Belt 5x times stronger than steel and lighter			X
Wide Range of Sizes For exactly how you want to use your machine	28", 27", 26"	27", 26"	26"

### Each wheel and tire Pro Armor designs for off-road vehicles performs perfectly in the intended environment for its intended use. Developed, tested, and produced in partnership so you can tackle the terrain ahead with Polaris.

### TRIPLE-BELTED SIDEWALLS

- · Sidewalls are the most vulnerable puncture area of any off-road tire
- Pro Armor makes tires with extra protection exactly where it's needed most - the sidewall

# 8 OR LO-PL

- · Pro Armor builds the toughest tires
- · Higher ply ratings mean added protection

### INNOVATION

### **DUAL DUROMETER LUGS** (Crawler XG & Attack 2.0)

- · Firm durometer rubber on base of lug for stability
- · Soft durometer rubber on top of lug for sticky grip

### **DUAL COMPOUND TREAD** (Dual-Threat)

- · Firm durometer rubber on center of tread for long wear life
- · Soft durometer rubber on shoulders of tread for superior grip

# km RATED

Pile on the kilometers with Pro Armor tires. Every tire is designed and constructed with longevity in mind. With ratings of 4,828 kilometers and beyond, you are assured long life and performance.

### **KNOW YOUR TIRES**

DIMENSIONS 28" × 9" R14

TREAD DEPTH A deeper tread means more grip in all conditions

WEIGHT for improved vehicle puncture-resistance

PROARMOR.

SIDEWALL BELTS Increase your resistance to sidewall punctures

TIRE: CRAWLER XG

Tires with higher handle more weight

WHEEL: HALO ACCENT

# • Industry leading anti-puncture side walls • Purpose-built, long lasting tread patterns



### **PRO ARMOR HARVESTER**

- · All-around work horse with tread life of 8047 km
- Tread pattern designed to withstand anything from the farmyard to the pastures and the trail
- · With 10-ply, it can carry the load day in and day out

		TREAD DEPTH	TIRE WEIGHT	PLY RATING	SIDEWALL BELTS	LOAD RATING
<b>28" * 10" R14</b> 5416347	FRONT/ REAR		15 kg			630 kg
27" × 10" R14 5415965	FRONT/ REAR	16mm	15 kg	10	3	599 kg
26" × 8" R12 5416396	FRONT	10mm	11 kg	] 10	3	388 kg
<b>26" × 10" R12</b> 5415966	REAR		15 kg			615 kg







UTILITY TRAIL SNOW

· Unique full-face tread design

26" × 11" R12

**PRO ARMOR XD-K** 

· 26" Aramid fiber-belted tire to tackle any terrain


 $\bullet$  Harder durometer lugs promotes extended wear, increasing tire life

31.7mm

### **PRO ARMOR PRESERVE**

- Turf-friendly for areas where low-impact from tire tread is needed
- Rounded profile and special tread pattern to limit footprint

		TREAD DEPTH	TIRE WEIGHT	PLY RATING	SIDEWALL BELTS	LOAD RATING
27" × 10" R14 5416348	FRONT/ REAR		13 kg			630 kg
<b>26" × 8" R12</b> 5416403	FRONT	16mm	11 kg	10	3	388 kg
26" × 10" R12 5416402	REAR		13 kg			630 kg





3/1

388 kg

499 ka



# BACKCOUNTRY/TRAIL



### **PRO ARMOR DUAL-THREAT**

- · Dual-compound technology and radial construction offer performance in all terrains
- Softer durometer rubber on outer edge for overall superior grip and feel
- · Harder durometer rubber in the middle for increased traction during acceleration

		TREAD DEPTH	TIRE WEIGHT	PLY RATING	SIDEWALL BELTS	LOAD RATIN
<b>26" × 9" R14</b> 5416340	FRONT		12 kg			413 k
26" × 11" R14 5416341	REAR	16mm	14 kg	10	3	503 k
29" × 9" R14 5416342	FRONT	10mm	14 kg	10	3	503 k
29" × 11" R14 5416343	REAR		16 kg			599 k





### **PRO ARMOR ATTACK 2.0**

- Engineered for excellent hard-pack performance
- Dual-compound technology and radial construction offer performance in all terrains.
- · Tight tread pattern for quieter ride

TRAIL DESERT SNOW

· Unique, full-face tread design

**PRO ARMOR ATTACK** 

· Wider spaced lugs provide more grip in softer terrain

• The best all-purpose tire for all-season traction in any terrain

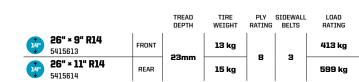
· Harder durometer lugs promote extended wear, increasing tire life

		TREAD DEPTH	TIRE WEIGHT	PLY RATING	SIDEWALL BELTS	LOAD RATING
28" × 10" R15 5416344	FRONT/ REAR	25mm	15 kg	10	3	503 kg



### ATTACK 2.0 **VS. ATTACK**

- Tighter Tread Pattern =
- Dual-Durometer Lug = Increased grip and traction in rough terrain, smoother ride in all terrain
- 10-Ply Rated = Increased
- Larger size offering in 28" = More ground clea and trail traction







# Flexible "grippy" treadAggressive side bite



### PRO ARMOR CRAWLER XR

- · Wanna race? This tire grips it all, from the trail to the rocks
- · Square block profile for even surface contact
- A tougher durometer than the XG to take on the toughest the trail has to offer

14"	28" × 10" R14
•	5415536

READ TIRE PLY SIDEWALL LOAD PLY HEIGHT RATING BELTS RATIN



# ROCK

### **PRO ARMOR CRAWLER XG**

- ullet Big or small, these tires crawl them all
- A soft, sticky compound makes this tire ideal for both rock crawling and desert running
- 8-ply, triple-belted ballistic sidewalls resist punctures

1100	28" × 10" R1
TO TO	5416346

FRONT/ REAR

TREAD
DEPTH W

TIRE WEIGHT

PLY SIDEWALL LC
RATING BELTS RAT

8 3 50



FRONT / REAR

Extra deep treads
 Self-cleaning lugs

### FRONT / REAR

### NEW

### PRO ARMOR MUD XC

- Designed for the perfect mud-trail crossover for a smooth ride on the trail and aggressive traction in the mud
- Dual-compound technology with harder durometer lugs promote extended wear, increasing tire life
- 10-ply construction, means added protection in the toughest terrain

		TREAD DEPTH	TIRE WEIGHT	PLY RATING	SIDEWALL BELTS	LOAD RATING
27" × 9" R14 5416947	FRONT		15 kg		_	599 kg
27" × 11" R14 5416948	REAR	30mm	18 kg	10	3	531 kg



# WHEELS















### AMPLIFY O

FRONT WEIGHT: 5.9 kg | LOAD RATING: 408 kg | OFFSET: +4

REAR WEIGHT: 6.4 kg | LOAD RATING: 590 kg | OFFSET: -9

ACCENT: FRONT 14" × 7" 1522956-266 REAR 14" × 8" 1522957-266 MATTE BLACK: FRONT 14" × 7" 1522956-458 REAR 14" × 8" 1522957-458

### BUCKLE 🔾

REAR WEIGHT: 5.8 kg | LOAD RATING: 408 kg | OFFSET: +4

WEIGHT: 6.1 kg | LOAD RATING: 590 kg | OFFSET: -9

ACCENT: FRONT 14" × 7" 1522544-266 REAR 14" × 8" 1522545-266 MATTE BLACK: FRONT 14" × 7" 1522544-458 REAR 14" × 8" 1522545-458

### COMBAT (BEADLOCK RINGS INCLUDED)

WEIGHT: 7.3 kg | LOAD RATING: 729 kg | OFFSET: +38

ACCENT: FRONT/REAR 14"×7" 1523284

MATTE BLACK: FRONT/REAR 14"×7" 1523283

### □ REBLR (BEADLOCK RINGS SOLD SEPARATELY) ○

FRONT WEIGHT: 5.9 kg | LOAD RATING: 408 kg | OFFSET: +4

REAR WEIGHT: 6.6 kg | LOAD RATING: 590 kg | OFFSET: -9

ACCENT: FRONT 14"×7" 1522238-458 REAR 14"×8" 1522239-458

### SHACKLE O

FRONT WEIGHT: 5.9 kg | LOAD RATING: 408 kg | OFFSET: +4

REAR WEIGHT: 6.4 kg | LOAD RATING: 590 kg | OFFSET: -9

ACCENT: FRONT 14" × 7" 1522546-266
REAR 14" × 8" 1522547-266

MATTE BLACK: FRONT 14" × 7" 1522546-458
REAR 14" × 8" 1522547-458

### ■ SIX'R O

FRONT WEIGHT: 4.8 kg | LOAD RATING: 408 kg | OFFSET: +4

REAR WEIGHT: 5.7 kg | LOAD RATING: 590 kg | OFFSET: -9


MATTE BLACK: FRONT 14" × 7" 1521507-521 REAR 14" × 8" 1521508-521 LUSTER: FRONT 14" × 7" 1521507-410 REAR 14" × 8" 1521508-410













### © CYCLONE

WEIGHT: 7.8 kg | LOAD RATING: 590 kg | OFFSET: +4

ACCENT: FRONT/REAR 15"×7" 1523184-266
MATTE BLACK: FRONT/REAR 15"×7" 1523184-458

HEXLR (BEADLOCK RINGS SOLD SEPARATELY)

WEIGHT: 7.3 kg | LOAD RATING: 590 kg | OFFSET: +38

FRONT/REAR 15"×7" 1522435-458

### HALO (BEADLOCK RINGS INCLUDED)

WEIGHT: 7.7 kg | Load rating: 726 kg | offset: +38

ACCENT: FRONT/REAR 15"×7" 1523282

MATTE BLACK: FRONT/REAR 15"×7" 1523266

WEIGHT: 6.1 kg | LOAD RATING: 590 kg | OFFSET: +55

ACCENT: FRONT/REAR 15"×7" 1522550-266

MATTE BLACK: FRONT/REAR 15"×7" 1522550-458

WYDE (BEADLOCK RINGS SOLD SEPARATELY)

### ☑ FLARE

WEIGHT:  $8.1\,\mathrm{kg}$  | Load rating:  $590\,\mathrm{kg}$  | offset: +4

ACCENT: FRONT/REAR 15"×7" 1523102-266
MATTE BLACK: FRONT/REAR 15"×7" 1523102-458

LUG NUTS O LUG NUTS REQUIRED
SEE P. 59















		15" FORGED BEADLOCK Only used on HEXLR	RINGS PART#
(	A	Voodoo Blue	1522240-619
(	B	Machined	1522240-266
(	9	White	1522240-133
(	∍	Indy Red	1522240-293
(	<b>E</b>	Orange Crush	1522240-589
(	Ē	Matte Black - Replacement Only used on Halo	1523147-458

### KNOW YOUR TERRAIN



Ideal for both hard pack





### IITTI TTV

14"		UTILITY	ROCK		
		HARVESTER 28" 8,047 km	HARVESTER 27" 8,047 km	PRESERVE 27" 8,047 km	CRAWLER XR 28" 4,828 km
AMPLIFY Accent	0	2883225	2882388	2883208	2882394
AMPLIFY Matte Black	0	2883226	2882389	2883209	2882395
BUCKLE Accent	0	2883220	2882383	2883203	2881343
BUCKLE Matte Black	0	2883221	2882384	2883204	2881344
COMBAT Accent BEADLOCKS PRE-MOUNTED					2883213
COMBAT Matte Black BEADLOCKS PRE-MOUNTED					2883212
REBLR Matte Black BEADLOCKS SOLD SEPARATELY	0				2881386

2882385

2882386

2882387

WHEEL & TIRE SETS

# DESERT/

2881355

2881356

2881371

2881372

ROCK	
CRAWLER XR 28" 4,828 km	38
2882394	

	<b>27"</b> 4,828 km	-
	2884272	
_	2884273	

\_N=W\_ MUD XC

200 1210	
2884267	
2884268	

MUD/TRAIL

2884270
2884271

2884269

5003149	E003141	E001330
2883219	2883217	
2883218	2883216	
		2881381
2883150	2883142	2881347
2883151	2883143	2881348
		2881359
2883152	2883144	2881360

### BACKCOUNTRY/TRAIL

JAL-THREAT J" 328 km	DUAL-THREAT 26" 4,828 km	ATTACK 26" 4,828 km	R
883146	2883138	2882390	POLA
B83147	2883139	2882391	CAPS
			LUSTER
883148	2883140	2881335	MATTE
883149	2883141	2881336	LUSTER
883219	2883217		MATTE
883218	2883216		•
		2881381	PRO A CAPS
383150	2883142	2881347	LUSTER
			MATTE
883151	2883143	2881348	MATTE
		2881359	LUSTER
883152	2883144	2881360	MATTE

### REPLACEMENT APS



PRO ARMOR CAPS	0	
LUSTER	ALL WHEELS	5453209-410
MATTE BLACK	WYDE & HEXLR	5453209-458
MATTE BLACK	WYDE	1523063-458
LUSTER	HEXLR -	1523015-410
MATTE BLACK		1523015-458



CYCLONE Accent

FLARE Accent

FLARE Matte Black

**HALO** Matte Black BEADLOCKS PRE-MOUNT

HEXLR Matte Black BEADLOCKS SOLD SEPA

WYDE Matte Black

WYDE Accent

CYCLONE Matte Black

SIXR Matte Black

SHACKLE Accent

SIXR Luster

SHACKLE Matte Black

### TRAIL

2883160

2883159

2883158

2883222

2883223

2883224

0

0

0

0

ATTACK 2.0 4,828 km



DESERT/ROCK

2883205

2883206

2883207

<b>28"</b> 4,828 km	32
2883188	

2883187
2883186
2883185

5003100
2883185
2883190
2883189

	2883157	2883185
ED	2883162	2883190
ED	2883161	2883189
RATELY	2883154	2883182
0	2883156	2883184
0	2883155	2883183

# MAYS TO **PURCHASE**

INDIVIDUAL WHEELS & TIRES COMPLETE SETS AS LISTED

**Exclusively at Polaris Authorized Dealers** 



### **COLBY VALVE SHORT ULTIMATE VALVE - 2 PACK**



**COLBY VALVE EMERGENCY** VALVE - 2 PACK

» 2883293



### **COLBY VALVE BOX COMBO**

- Includes 8 Ultimate & 8 Emergency Valves
- » 2883294



### 12mm x 1.5 SPLINED LUG NUTS

16 LUG NUTS WITH WRENCH		2879332	
4 LUG NUTS WITHOUT WRENCH	ALL POLARIS RANGER 3-SEAT & CREW MODELS	2879331	
SPLINED LUG WRENCH		2204966	

### 3/8" - 24 HEX LUG NUTS

6 HEX UG NUTS	CREW XP 900 '14, CREW 570-4 '14-20, 570 FULL- SIZE '17-20, 570 '14-20, 500 '11-20	2877409
HEX UG NUTS		2876754





# **COLD WEATHER** LIGHTING

ROOFS

### SPORT ROOF TOPSELLER

· Lightweight, rugged polyethylene construction

RANGER 570 FULL-SIZE

PERFORMANCE &

THE RANGER 570 FULL-SIZE builds on its legendary reputation for getting the job done. With the industry's most complete lineup of Polaris Engineered Accessories,

it's ready for anything your work demands.

- Offers protection from sun and rain
- » 2877946
- » CREW 2878755 CREW 570 FULL-SIZE '18-20

570 FULL-SIZE '17-20

### **BIMINI SOFT TOP**

- · Tight-fitting canvas soft top with easy
- · Lightweight 600 denier, solution-dyed
- » 2876963-067 570 FULL-SIZE '17-20



### CANVAS ROOF/REAR PANEL

- · Constructed from premium, mold-resistant polyester with UV stabilizers
- Durable, heat-sealed vinyl window for
- » 2883471

570 FULL-SIZE '17-20

**REAR PANEL** 

### **PROTECTION**



### **BRUSHGUARDS**

- Provides front impact resistance and headlight protection
- Durable, scratch-resistant black powder coated finish
- » FRONT 2881662 » REAR • 2881661

CREW 570 FULL-SIZE '18-20, 570 FULL-SIZE '17-20



DOORS

### RANGER CANVAS DOORS

- Constructed from premium, mold-resistant polyester with UV stabilizers
- Durable, heat-sealed vinvl window for crack resistance
- · Zip-down windows for adjustable ventilation
- » 2876962-067

570 FULL-SIZE '17-20 **REQUIRES 2883471** DOES NOT FIT WITH 2877946

### WINDSHIELDS



### **POLY WINDSHIELD**

- Optical-grade, .6 cm-thick polycarbonate for
- » HARD COAT 2879489 CREW 570 FULL-SIZE '18-20
- » GENERAL PURPOSE 2876958 CREW 570 FULL-SIZE '18-20, 570 FULL-SIZE '17-20



### LOCK & RIDE HALF WINDSHIELD

- Durable, optical-grade, .45 cm-thick polycarbonate
- · Half-height design delivers improved airflow for hot/dusty conditions
- · Retains sporty, rugged look

CREW 570 FULL-SIZE '18-20, 570 FULL-SIZE '17-20

### **POLY REAR PANEL**

- Constructed from thick, impact resistant
- · Delivers protection from the elements and
- · Scratch-resistant for years of clear vision
- · Contoured design eliminates perimeter framework for full rearward visibility
- » 2878165

CREW 570 FULL-SIZE '18-20, 570 FULL-SIZE '17-20

OCK & RIDE

ADD STORAGE **to your ranger 570 P. 70** 

### **WINCHES**

FEATURES	PRO HEAVY DUTY SERIES	I-IID HEAVY DUTY SERIES	
RAPID ROPE RECOVERY	STANDARD	NOT AVAILABLE	
AUTO STOP TECHNOLOGY	STANDARD	OPTION	
WINCH LINE	SYNTHETIC ROPE	STEEL CABLE	
FAIRLEAD	ALUMINUM	STEEL ROLLER	
CONTROL	WIRELESS STANDARD, WIRED OPTION	WIRED STANDARD, WIRELESS OPTION	
MODEL	2,041 kg	1,588 kg	ADD REQUIRED CABLES
<b>570 FULL-SIZE</b> '16-20 <b>CREW 570 FULL-SIZE</b> '16-20	2882238	2881669 <b>2881669</b>	3-Seat Models: <b>2879388</b> Crew Models: <b>2879685</b>

**HORN** 

» 2875048

570 FULL-SIZE '17-20

570 FULL-SIZE '16-20

REVERSE

**BEEPER** 

» 2880631

### **UPGRADE YOUR HD WINCH**

WITH THESE ACCESSORIES

### WIRELESS REMOTE

- Up to 15 m range with LED indicator
- Direct plug and play operation
- » 2879316 Works with 2881669
- SYNTHETIC ROPE
- 1.588 kg (WITH HOOK)
- » 2878888

Can be used with accessory

· Does not interfere with rear

winch or plow system

cargo drop gate

- · Billeted aluminum
  - · Replaces stock fairlead
  - » 2881693 Works with 2881669

AUTO STOP UPGRADE

SYNTHETIC ROPE REQUIRED

### **UPGRADE YOUR CONTROLS** HD OR PRO HD WINCHES

### WIRED REMOTE CONTROL

- Must order remote handle and socket together
- » REMOTE HANDLE
- **4013466** » SOCKET

4014228


### POWER CONTROLLER

- · Control your winch and plow hydraulics directly from the shift knob
- » 2879227
- 570 FULL-SIZE '17-20

# RANGER 570 / 500 / EV









**RANGER 570 / 500 / EV** 

# MAKE III YOURS.

POWER, COMFORT AND LEGENDARY RANGER

CAPABILITY combine to haul more, tow more and do more when you need it the most. A mid-size RANGER equipped with Polaris Engineered Accessories takes on all tasks.

### HUNT

■ WINDSHIELDS	
& REAR PANELS	P. 66
■ HEATER	P. 68
■ WINCHES	P. 69
■ HUNT ACCESSORIES	P. 42

### RANCH

■ WINDSHIELDS	
& REAR PANELS	P. 66
■ DOORS	P. 64
■ STORAGE	P. 70
■ COOLERS	P. 40

■ WINDSHIELDS	
& REAR PANELS	P. 66
■ DOORS	P. 64
■ WINCHES	P. 69
■ STORAGE	P. 70

P. 64
P. 66
P. 40

### WORK

& REAR PANELS	P. 66
■ DOORS	P. 64
■ WINCHES	P. 69
■ STORAGE	P. 70

### TRAIL

SEALED

COVERAGE

2-SEAT & CREW





**PREMIUM FEATURES** 



UNPRECEDENTED **VENTILATION OPTIONS** 



**EASY AND FAST** INSTALLATION

# POLY VS STEEL

- Water run-off
- Mounting features:
   easily add accessories & lighting
- Liner ready
- Lightweight

- Heavy duty/durable
- Low profile
- Unique style

SHIELD AGAINST DRIVING RAIN OR THE BLISTERING SUN. Choose from poly or steel and know that you are protected from the elements with a seamless integrated roof.

LOCK & RIDE

**EASY AND FAST** 

INSTALLATION



POLY Lightweight, durable and impact-resistant. A poly roof can take the abuse of a tight trail and still protect.

REDUCE

WATER

STANDING



### SPORT ROOF - POLY TOPSELLER

- · Provides shade, superior overhead protection
- $\bullet$  Tough injection-molded design resists distortion from the elements
- · Polaris Pursuit Camo offers effective visual camouflage in the field



- » 2-SEAT POLARIS PURSUIT CAMO 2883237
- 500 '17-20, 570 '15-20, EV '15-20
- » 2-SEAT BLACK 2883236

STEEL For the ultimate in strength and protection.

### **HD ROOF - STEEL**

- Stout 12-gauge steel construction
- · Powdercoated finish for scratch and corrosion resistance
- · Interior fabric liner provides sound reduction
- » 2-SEAT 2879954
- 500 '17-20, 570 '15-20, EV '15-20




**POLY DOORS** HINGED WINDOW ZIP WINDOW • A premium, door offering hinged window · Lightweight, durable protection with adjustable zipper for customizable ventilation in the cab. ventilation and see-through bottom panel. **FRONT DOORS** ION '16-18, EV '15-20, CREV 570 '15-20, 500 '17-20 Hinged Window - Poly Doors - Black Zip Window Doors - Canvas - Black 2879963 **REAR DOORS** T DF 2) CREW 570-4 '15-2 Zip Window Doors - Rear - Canvas - Black 2879964



2-SEAT & CREW

### WINDSHIELDS & REAR PANELS



# GLASS 🗷 POLY

- Superior optical clarity (automotive level)
- · Scratch resistant
- · Curved to fit, seals tight
- · Cold weather/ heavy duty
- Wiper ready (Windshield only)



- Lightweight, flexible, easy to store/remove
- · Impact-resistant
- · Tight seal keeps out rain and dust





REVOLUTIONARY INSTALLATION



**VENTING** AIRTIGHT **GASKET SEAL OPTIONS** 



**MULTI-FUNCTION FEATURES** 

### **WINDSHIELDS**



### LOCK & RIDE TIP-OUT WINDSHIELD - GLASS

- · Made of strong, optical-grade laminate safety glass
- · Provides optimal visibility and the best protection from wind, inclement weather and off-road hazards
- · Minimal perimeter framework for a low profile and full visibility
- Tip-out feature adjusts the windshield to an open position to enjoy airflow in the cab

500 '17-20, 570 '15-20, CREW 570-4 '15-20, EV '15-20



### **FULL WINDSHIELD - GLASS**

- · Provides the highest level of scratch resistance
- » 2881783

500 '17-20, 570 '15-20, CREW 570-4 '15-20, EV '15-20



### LOCK & RIDE FULL WINDSHIELD - POLY

- · Durable, optical-grade, 0.6 cm-thick polycarbonate offers outstanding rider protection and visibility
- · Windshield has minimal perimeter framework for full visibility
- » 2883318

500 '17-20, 570 '15-20, CREW 570-4 '15-20, EV '15-20



### LOCK & RIDE HALF WINDSHIELD - POLY

- Strong, durable polycarbonate half windshield delivers a combination of protection and airflow into the cab
- · Half windshield offers protection from rain, sleet, spray, and off-road hazards
- » 2883320

500 '17-20, 570 '15-20, CREW 570-4 '15-20, EV '15-20



### **FLIP-DOWN WINDSHIELD** - HARD COAT POLY

- · 2 venting options: fully sealed or flip-down/ remove upper half for some protection with maximum ventilation
- » 2882178

500 '17-20, 570 '15-20, CREW 570-4 '15-20, EV '15-20



### LOCK & RIDE VENTED WINDSHIELD -HARD COAT POLY

- Frameless design for maximum visibility
- · Added vents for airflow on a hot day or defrosting on a cold day
- » 2883342

500 '17-20, 570 '15-20, CREW 570-4 '15-20, EV '15-20



### LOCK & RIDE FULL WINDSHIELD -HARD COAT POLY

- Durable, optical-grade, 0.6 cm-thick polycarbonate offers outstanding rider protection and visibility
- Windshield has minimal perimeter framework for full visibility

500 '17-20, 570 '15-20, CREW 570-4 '15-20, EV '15-20





### LOCK & RIDE REAR PANEL - GLASS

- Durable, tempered laminate glass provides a high level of scratch resistance

500 '17-20, 570 '15-20, CREW 570-4 '15-20, EV '15-20



LOCK & RIDE REAR PANEL - POLY TOPSELLER

· Strong, 0.6 cm-thick polycarbonate provides outstanding impact and scratch resistance

» 2879812

500 '17-20, 570 '15-20, CREW 570-4 '15-20, EV '15-20



### **REDUCE IN-CAB DUST SWIRL** BY ADDING A REAR PANEL

With a windshield and roof installed, turbulent air develops behind the cab. Add a rear panel to reduce dust intrusion from this swirl.

HARD COAT POLY // **30X** MORE SCRATCH RESISTANT

- Direct plug and play operation



# SYNTHETIC ROPE

2 041 kg » 2879187

» 2881693

 Billeted aluminum Replaces stock fairlead

SYNTHETIC ROPE REQUIRED

**HD OR PRO HD WINCHES** WIRED REMOTE CONTROL

POWER CONTROLLER

 Must order remote handle and Control your winch and plow hydraulics directly

from the shift knob

» 2879227

# **CONVENIENCE & PROTECTION**

### CONVENIENCE **FEATURES**

### **CAB SEAL SYSTEM**

» 2 SEAT • 2880508

500 '17-20 570 '15-20 CREW 570-4 '15-20 EV '15-20, EV LI ION '16-19 (INCLUDED WITH PREMIUM DOORS)

### **EPS SYSTEM**

(ELECTRIC POWER STEERING)

- Enjoy smooth, easy, precise, responsive automotive-quality power steering
- EPS provides a light steering feel in all situations, including low-speed maneuvering through challenging

570 '15-20. CREW 570-4 '15-20 1824163 REQUIRED FOR 2016 AND NEWER 570 MODELS

### HORN

» 2879273

500 '17-20, 570 '15-20, CREW 570-4 '15-20, EV '15-20

### **AUXILIARY BATTERY KIT**

» 2880555

EV '15-20

### **REVERSE WARNING** ALERT

### » 2880631

500 '17-20, 570 '15-20, CREW 570-4 '15-20

### **SPEEDKEY®**

» 2879988

570 '15-20, CREW 570-4 '15-20

### **EV OUICK CHARGING** SYSTEM

» 2880556

EV '15-20



# FIELD TESTED INTERIOR

ADD SUPERIOR ALL-WEATHER FUNCTIONALITY and comfort to your RANGER with premium Polaris Engineered Accessories. Keep warm on the coldest of days with a heater kit and improve visibility with a Windshield Wiper and Washer System or Large Rear View Mirror.



### 8-VENT HEATER & **DEFROST SYSTEM**

» 2879967

570 '15-20, CREW 570-4 '15-20

A Requires Battery Connection Cable

**LARGE REAR VIEW** MIRROR TOP SELLER

» 2879969

500 '17-20, 570 '15-20, CREW 570-4 '15-20

### WINDSHIELD WIPER & **WASHER SYSTEM**

- · Use with Full Glass Windshield 2881783 only
- 500 '17-20, 570 '15-20, CREW 570-4 '15-20, EV '15-20 ♠ Requires Battery Connection Cable



# **3.2 cm DIAMETER** STEEL TUBE CONSTRUCTION

STANDARD BRUSHGUARDS

PERFECT FOR: INCREASED PROTECTION AROUND LIGHTING AND FENDERS



» FRONT • 2879973 » REAR • 2879972 500 '17-20, 570 '15-20, CREW 570-4 '15-20, EV '15-20

### **ROCK GUARDS WITH STEP**



- · Durable, stamped plate steel construction
- Provides additional protection for side of vehicle.
- · Integrated boot scraper helps keep interior clean
- » 2 SEAT 2879974

500 '17-20, 570 '15-20, EV '15-20

### **WINCHES**

FEATURES	PRO HEAVY DUTY SERIES	I-IID HEAVY DUTY SERIES
RAPID ROPE RECOVERY	STANDARD	NOT AVAILABLE
AUTO STOP TECHNOLOGY	STANDARD	OPTION
WINCH LINE	SYNTHETIC ROPE	STEEL CABLE
FAIRLEAD	ALUMINUM	STEEL ROLLER
CONTROL	WIRELESS STANDARD, WIRED OPTION	WIRED STANDARD, WIRELESS OPTION
MODEL	2,041 kg	1,588 kg
<b>570</b> '15-20 <b>CREW 570-4</b> '15-20	2882238	2881669
<b>500</b> '17-20	20	

### **UPGRADE YOUR HD WINCH**

WITH THESE ACCESSORIES

### WIRELESS REMOTE • Up to 15 m range

» 2879316 Works with 2881669



(WITH HOOK) 2878888

### AUTO STOP UPGRADE

- » REMOTE HANDLE Works with 2881669
  - 4013466 » SOCKET 4014228

socket together

500 '11-20, 570 '14-20, CREW 570-4 '14-20, EV '11-20

RANGER 570 / 500 / EV



#### LOCK & RIDE

**EXCLUSIVE AND AVAILABLE ON ALL POLARIS** VEHICLES, LOCK & RIDE ACCESSORIES LET YOU OUICKLY CHANGE FROM ONE TASK TO ANOTHER WITH HUNDREDS OF OPTIONS.

WITH THE FLIP OF A LEVER, LOCK & RIDE PLUNGERS USE







#### LOCK & RIDE CARGOMAX SYSTEM

- · Comes standard with a support bar that ties the two sides together for a sturdy cargo hold
- Adjustable utility hooks provide more options for hanging tools, cords or gear
- Two sides and a support bar included

500 '17-20, 570 '15-20, CREW 570-4 '15-20, EV '15-20





#### **CARGO BED MAT**

- · Non-slip surface to better secure loads
- · Protect the cargo bed from scratches and scuffs
- · Lifts out and is easy to clean
- · Can be cut to access factory tie-down cleats

500 '11-20, 570 '14-20, CREW 570-4 '14-20, EV '11-20



#### **FIRE EXTINGUISHER** HOLDER

- Quick-release strap allows for easy access
- » 2882158

500 '17-20, 570 '15-20, CREW 570-4 '15-20, EV '15-20



#### **UNDER SEAT** STORAGE BOX

» 2880046

500 '17-20, 570 '15-20, CREW 570-4 '15-20, EV '15-20



» 2881207

ALL RANGER MODELS



- LOCK & RIDE D-RINGS
- The most versatile Lock & Ride accessory add as many as you need to secure your cargo with bungee cords or straps
- » 2881545

ALL RANGER CARGO BOXES

LOCK & RIDE CHAINSAW MOUNT

500 '11-20, 570 '14-20, CREW 570-4 '14-20, EV '11-20



#### LOCK & RIDE STORAGE BOX

- Rugged roto-molded construction locks for security and is water-resistant
- · Low-profile design retains additional hauling capacity on top of vault
- ullet Sliding drawer features foam padding and adjustable dividers
- Fits perfectly in the bed of your RANGER, pickup box or full-size SUV

500 '11-20, 570 '14-20, CREW 570-4 '14-20, EV '11-20, EV LI ION '16-19



#### LOCK & RIDE TOOL RACK

- · Attach on the inside or outside of the cargo bed
- » 2881533

500 '11-20, 570 '14-20, CREW 570-4 '14-20, EV '11-20

#### STRAPS

#### 3.8 cm x 4.6 m 2494.8 kg **RATCHET STRAP**

- · Heavy duty webbing
- 2 Pack
- » 2884031

#### LOCK & RIDE QUICKSTRAP

- The quickest and most secure way to mount Polaris accessories
- Sold as a pair
- » 2882187
- ALL COOLERS, RANGER CARGO BOXES

#### 5.1 cm x 6.1 m 4535.9 kg **RATCHET STRAP**

- Heavy duty webbing
- » 2884032



# **DO MORE**







HUNT



SEE P. 44



LIGHTING SEE P. 50



POLARIS ENGINEERED™


**ADVANTAGES** 

PREMIUM FINISH **AND QUIETER RIDE** 


ROOFS



SEALED COVERAGE



**REDUCE STANDING** WATER



INSTALLATION



- · Water run-off
- Mounting features:
   easily add accessories & lightin
- · Liner ready Lightweight

#### Heavy duty/durable

STEEL

- Unique style
- Low profile

SHIELD AGAINST DRIVING RAIN OR THE BLISTERING SUN. Choose from poly or steel, and get on your way with protective

peace of mind.

RANGER XP 900

MAKE IT YOURS.

# **WINCHES**

RANGER XP 900

Engineered Accessories. Find everything you need to outfit your trusted partner for

the task at hand.

FEATURES	PRO HEAVY DUTY SERIES		I-IID HEAVY DUTY SERIES	
RAPID ROPE RECOVERY	STANDARD		NOT AVAILABLE	_
AUTO STOP TECHNOLOGY	STANDARD		OPTION	
WINCH LINE	SYNTHETIC ROPE		STEEL CABLE	
FAIRLEAD	ALUMINUM		STEEL ROLLER	
CONTROL	WIRELESS STANDARD, WIRED OPTION		WIRED STANDARD, WIRELESS OPTION	
MODEL	2,722 kg	2,041 kg	1,588 kg /TOP SELLER	ADD REQUIRED CABLES
XP 900 '13-19 CREW XP 900 '14-19	2882237	2882236	2881667	3-Seat Models: <b>2879388</b> Crew Models: <b>2879685</b>
	2	9		

#### **UPGRADE YOUR HD WINCH**

WITH THESE ACCESSORIES

#### WIRELESS REMOTE

- Up to 15.2 m range
- Direct plug and play operation
- » 2879316 Works with 2881667
- SYNTHETIC ROPE 2 041 kg
- » 2879187 1,588 kg (with Hook) » 2878888

  - 2,722 kg » 2879188

#### AUTO STOP UPGRADE

- Billeted aluminum
- Replaces stock fairlead » 2881692 Works with 2881667 SYNTHETIC ROPE REQUIRED

#### WIRED REMOTE CONTROL

Must order remote handle and socket together

HD OR PRO HD WINCHES

**UPGRADE YOUR CONTROLS** 

- » REMOTE HANDLE 4013466
- » SOCKET 4014228

#### POWER CONTROLLER

- · Control your winch and plow hydraulics directly from the shift knob
- » 2879227
- CREW XP 900 '14-19, XP 900 '13-19

# POLY

take the abuse of a tough trail and still protect **PREMIUM ROOF - POLY** 

» POLARIS PURSUIT CAMO 2882913

» BLACK • 2882912 XP 900 '13-19

ROOF LINER INCLUDED SPORT ROOF POLY TOP SELLER

» BLACK • 2882911 XP 900 '13-19



#### **PREMIUM ROOF CREW - POLY**

» POLARIS PURSUIT CAMO 2883277

CREW XP 900 '15-19 ROOF LINER INCLUDED

#### **SPORT ROOF CREW** POLY TOPSELLER

» BLACK • 2883274

CREW XP 900 '15-19

#### **ROOF LINERS**

Get a touch of premium comfort, reduce cab noise and hide wiring. Roof liners are included with all premium poly roofs.

#### PREMIUM ROOF LINER » 2882914

XP 900 '13-19

» 2879881

\* WORKS WITH 2882911, 2882912 2882913



#### PREMIUM ROOF **CREW LINER**

2883457 CREW XP 900 '15-19


#### STEEL

For the ultimate in strength and protection **HD ROOF HD ROOF - STEEL** » 2880334 XP 900 '13-19 ROOF LINER INCLUDED

**CREW - STEEL** 

CREW XP 900 '14-18

# WINDSHIELDS



**GLASS** 

# GLASS VS POLY

- Superior optical clarity
   (automotive level)
- Scratch resistant
- Curved to fit, seals tight
- Cold weather/ heavy duty

· Automotive-style curved glass

• Designated mounting locations

 Bolt-on design installs directly on the cab frame


and optimized visibility

· Improved interior sound dampening

Wiper ready



- Impact-resistant
- Tight seal keeps out rain and dust





EASY AND FAST INSTALLATION



AIRTIGHT GASKET SEAL



FEATURES



OPTIONS

#### HARD COAT POLY // **30X** MORE SCRATCH RESISTANT

#### POLY



#### TIP-OUT WINDSHIELD - GLASS TOPSELLER

- Tip-out design allows for partial venting or open-air freedom
- Gas shocks assist in easy opening and closing
- 360° gasket for reliable protection and comfort
- » 2882189

XP 900 '14-19, CREW XP 900 '14-19



#### LOCK & RIDE FULL WINDSHIELD - GLASS TOPSELLER

- Provides the highest level of scratch resistance
- » 2882191

XP 900 '13-19, CREW XP 900 '14-19



# VENTED - HARD COAT POLY

- Frameless design for maximum visibility
- Added vents for airflow on a hot day or defrosting on a cold day
- » 2883266

XP 900 '13-19, CREW XP 900 '15-19



# LOCK & RIDE FULL WINDSHIELD HARD COAT POLY TOPSELLER

- Frameless design for maximum visibility
- » 2883300

XP 900 '13-19, CREW XP 900 '15-19





#### OCK & RIDE

#### **FULL WINDSHIELD - POLY**

- Frameless design for maximum visibility
- » 2883278

XP 900 '13-19, CREW XP 900 '15-19



#### OCK & RIDE

#### HALF WINDSHIELD - POLY

- Deflects air flow from straight on, but still provides air flow in the cab
- » 2883301

XP 900 '13-19. CREW XP 900 '15-19

**REAR PANELS** 

#### POLARIS ENGINEERED" **ADVANTAGES**

## DOORS



**EASY AND FAST** INSTALLATION



**AIRTIGHT GASKET SEAL** 



**MULTI-FUNCTION FEATURES** 



VENTING **OPTIONS** 

Poly Hard Coat



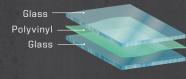
**PREMIUM FEATURES & SOUND DAMPENING DOOR LINERS** 



UNPRECEDENTED **VENTILATION OPTIONS** 



**EASY AND FAST INSTALLATION** 



# GLASS

- Superior optical clarity (automotive level)
- Scratch resistant
- · Curved to fit, seals tight
- · Cold weather/heavy duty

# POLY

- Lightweight, flexible, easy to store/remove
- · Impact-resistant
- · Tight seal keeps out rain and dust







#### LOCK & RIDE REAR PANEL - SLIDING GLASS

- · Sliding window provides ventilation, cab comfort and access to cargo in rear box
- » 2879015

XP 900 '13-19, CREW XP 900 '14-19



LOCK & RIDE REAR PANEL - GLASS TOPSELLER

» 2879013

XP 900 '13-19, CREW XP 900 '14-19



#### POLY



#### LOCK & RIDE REAR PANEL - POLY, POLARIS PURSUIT CAMO

- Strong, thick polycarbonate provides outstanding impact and scratch resistance
- $\cdot$  Installs in contours of cab frame with 360° gasketing for outstanding protection, comfort, fit and finish
- » 2883774

XP 900 '13-19, CREW XP 900 '15-19



#### LOCK & RIDE REAR PANEL - POLY, CLEAR TOPSELLER

- $\bullet \ \, \text{Strong, thick polycarbonate provides outstanding impact and scratch resistance}$
- $\bullet$  Installs in contours of cab frame with 360° gasketing for outstanding protection, comfort, fit and finish
- » 2883773
- XP 900 '13-19, CREW XP 900 '15-19

#### **REDUCE IN-CAB DUST SWIRL** BY ADDING A REAR PANEL

With a windshield and roof installed, turbulent air develops behind the cab. Add a rear panel to reduce dust intrusion from this swirl.

#### **PREMIUM POLY DOORS**

#### **POWER WINDOW**

The ultimate door offering power windows with switches mounted

#### HINGED & FIXED WINDOW

- A premium, door offering hinged windows for airflow adjustment
- Front Windows feature Glass

#### ZIP WINDOW

with adjustable zipper ventilation and see-through bottom panel.

**CANVAS DOORS** 

#### HALF DOORS

Keep the trail debris out while maintaining great airflow into the cab. Heavy-duty steel frame with slam latch fits perfectly to the chassis.

**STEEL DOORS** 



Power Window Doors - Poly Black 2880503 DOES NOT FIT CREW XP 900



Black Polaris Pursuit Camo 2881253 2881460



Zip Window Door - Canvas 2878853



Half Doors - Steel 2883965

**REAR DOORS** (SET OF

**FRONT DOORS**TO 900 13-19, CREW XP

♠ Requires Battery Connection Cable DOES NOT FIT HVAC & CREW MODELS

available option for the rear, the Fixed Window Door is recommended.



Fixed Window Doors - Rear - Poly



Zip Window Doors - Rear - Canvas

The Power Window Door is not an Black 2879641

Rlack 2879899

STEP 1

ADD A BATTERY CONNECTION
CABLE

STEP 2 ADD ACCESSORIES

▲ Battery Connection Cable

POWER WINDOW DOORS

Power Window Doors - Poly - Black

3-SEAT

2879388

2880503

2881483

3-SEAT & CREW

2879685

3-SEAT CREW

Х







#### BLUETOOTH<sup>®</sup>, APPLE<sup>®</sup> CONTROL, AM/FM DASH STEREO & 2 x 13.3 cm SPEAKERS BY MB QUART®

- All-in-one solution for giving your vehicle a performance-ready sound
- · AM/FM tuner with external antenna
- · Powerful 45-watt x 4 channel amplifier
- Two off-road grade 13.3 cm speakers

XP 900 '13-19, CREW XP 900 '14-19

▲ Requires Battery Connection Cable

#### WINDSHIELD WIPER & WASHER SYSTEM TOPSELLER

» 2879754

XP 900 '13-19, CREW XP 900 '14-19 ♠ Requires Battery Connection Cable

#### HARD COAT POLY WINDSHIELD WIPER **& WASHER MOUNTING BRACKET**

- · Works with Hard Coat Poly Windshields 2883266 & 2883300
- » 2207624

XP 900 '13-19, CREW XP 900 '15-19



#### **DOME LIGHT**

USB input and Bluetooth' compatible

· System mounts into pre-designated

· Easily add on other components

mounting locations in the vehicle dash

for wireless streaming

to customize system

- Fits Poly and Premium Roofs only
- » 2879270 XP 900 '13-19 CREW XP 900 '14-19

#### **LARGE REAR VIEW** MIRROR TOP SELLER

» 2879969

XP 900 '13-19, CREW XP 900 '14-19



#### **REAR VIEW CAMERA MIRROR**

- · Mirror automatically switches to a back-up display when shifting to reverse
- » 2881483
- XP 900 '13-19, CREW XP 900 '14-19
- ⚠ Requires Battery Connection Cable



#### WIDE ANGLE **REAR VIEW MIRROR**

- Large 6.4 cm x 35.6 cm adjustable convex mirrored surface gives you a full-spectrum view
- » 2881439

XP 900 '13-19, CREW XP 900 '14-19

#### SPEEDKEY\*

- · Alternate key governs vehicle speed to 40.2 kmph max. Vehicle owner controls level of power available
- » 2879988

XP 900 '14-19, CREW XP 900 '14-19

#### HORN

» 2879273

XP 900 '13-19, CREW XP 900 '14-19

#### REVERSE **WARNING ALERT**

» 2876228

XP 900 '13-19, CREW XP 900 '14-19



#### **HEATED SEAT SYSTEM**

- Increase your comfort in the colder months with heated seats
- Installs into stock seats
- » 2879271

XP 900 '13-19. CREW XP 900 '14-19 CREW: FITS FRONT SEATS ONLY

Requires Battery Connection Cable

#### FULL-SIZE SEATSAVER® - SPLIT BENCH SEAT

- · Covers the back and bottom of seat
- » REALTREE XTRA® CAMO 2882352-587
- » CARHARTT® BROWN 2882352-218
- » CARHARTT° GRAVEL 2882352-458

XP 900 '13-16, CREW XP 900 '14-19 CREW: FITS FRONT SEATS ONLY

#### FULL-SIZE SEATSAVER®- FULL BENCH SEAT

- · Covers the back and bottom of seat
- » RFALTREE XTRA® CAMO 2882351-587
- » CARHARTT® BROWN 2882351-218
- » CARHARTT® GRAVEL 2882351-458

XP 900 '13-19. CREW XP 900 '14-19 CREW: FITS FRONT SEATS ONLY

#### 8-VENT HEATER & DEFROST SYSTEM TOPSELLET

- · Easily control the climate inside your cab in any season
- Helps defrost windshields and keeps you warm or cool
- · Heat and fan dash-mounted controls
- Manual vents
- » 2880023 XP 900 '13-19. CREW XP 900 '14-19

⚠ Requires Battery Connection Cable

#### **NOISE REDUCTION SYSTEM**

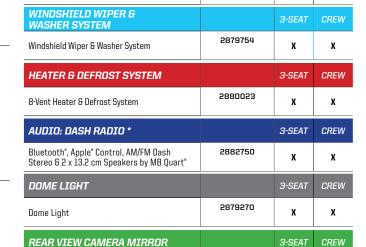
» 2881508

XP 900 '13-19. CREW XP 900 '14-19

#### **EPS SYSTEM (ELECTRIC POWER STEERING)**

» 2880083

XP 900 '13-19, CREW XP 900 '14-19



Rear View Camera Mirror

CONCEAL WIRING FOR A FINISHED, COMFORTABLE LOOK	3-SEAT	CREW
Premium Roof Liner	2882914	2883457

 $^{\star}$  The FM Frequency range is from 88 to 108 and only on the odds (i.e. 88.1, 88.3, etc.).



3-SEAT & CREW



#### LOCK & RIDE STORAGE BOX

- Enough room to store all the tools you need to get the job done
- Internal organizational dividers keep gear from rolling around
- · Easily detaches from vehicle
- » 2883279

XP 900 '13-19, CREW XP 900 '15-19







#### LOCK & RIDE TIP-DOWN HEADACHE RACK

- $\bullet$  Rack tips down for additional storage solutions with space below
- $\bullet$  Lightweight and heavy-duty rack protects the cab of your RANGER and lets you haul even more
- » 2881531

XP 900 '13-19, CREW XP 900 '15-19 (DOES NOT FIT HIGH LIFTER MODELS)



#### FIRE EXTINGUISHER HOLDER

• Only holds a 8.3 cm diameter extinguisher

LOCK & RIDE CHAINSAW MOUNT

· Can be secured to the outside of the bed wall

so your chainsaw is within reach at all times

- Quick release strap allows for easy use
- » 2882158

» 2879354

XP 900 '13-19, CREW XP 900 '14-19

XP 900 '13-19, CREW XP 900 '14-19



#### LOCK & RIDE CARGOMAX SYSTEM

- $\bullet$  Comes standard with a support bar that ties the two sides together
- Designed to attach to the Lock & Ride Tip-Down Headache Rack for additional support and three-sided containment
- · Adjustable utility hooks provide more options for hanging tools, cords or gear
- » 2882177

XP 900 '13-19, CREW XP 900 '14-19



**LOCK & RIDE** BOOMLESS UTILITY SPRAYER - 227 L

» 2879799

XP 900 '13-19, CREW XP 900 '14-19



- Non-slip surface to better secure loads and keep cargo bed clean
- » 2881484

XP 900 '13-19, CREW XP 900 '14-19



#### LOCK & RIDE SPARE TIRE MOUNT

- $\bullet$  Be ready for an unexpected flat with a spare that's conveniently along for the ride
- » 2881529

XP 900 '13-19, CREW XP 900 '14-19



#### LOCK & RIDE TOOL RACK

- · Attach on the inside or outside of the cargo bed
- » 2881533

XP 900 '13-19, CREW XP 900 '14-19

#### **TOW & HAUL**



#### **TRAILER BALLS**

- » 5 cm WITH 1.9 cm SHANK
- » 4.8 cm WITH 1.9 cm SHANK 2877602



5 cm BALL MOUNT

» 5 cm RECEIVER 2875320



#### 3:1 HITCHES

- » 5 cm x 5 cm RECEIVER 2830522
- » 3 cm x 3 cm RECEIVER 2830523
- » 4.8 cm REPLACEMENT BALL 2830524

ALL RANGER MODELS



#### FRONT MOUNT RECEIVER HITCH

- Standard 5 cm receiver mount bolts directly to the frame
- UTV attachment works with Polaris bumpers
- · Rated at 45 kg tongue weight and 454 kg towing
- » 2878846

XP 900 '13-19, CREW XP 900 '15-19

# **PROTECTION**

#### **STANDARD BRUSHGUARDS**

PERFECT FOR: INCREASED PROTECTION AROUND LIGHTING AND FENDERS







» FRONT • 2878839 » REAR • 2878840 XP 900 '13-19, CREW XP 900 '14-19 FRONT BRUSHGUARD DOES NOT FIT HIGH LIFTER MODELS



#### **XP ROCK GUARD WITH STEP**

- Durable, stamped plate steel construction
- Provides additional protection to side of vehicle
- · Integrated boot scraper helps keep interior clean
- » 3-SEAT 2878843 XP 900 '13-19

# **DO MORE**





HUNT SEE P. 42



**COLD WEATHER** SEE P. 44



LIGHTING SEE P. 50



WHEELS & TIRES



#### **FULL-WINDSHIELD - POLY**

- .32 cm clear poly carbonate
- Mounts with 4 simple p-clamps
- » 2883288 150 '19-20



- .32 cm clear poly carbonate
- · Mounts with 4 simple p-clamps
- » 2883298

HIT THE TRAI

ACCESSOR



- 150 '19-20



#### SPORT ROOF - POLY

- Shields you from rain, snow, sun
- Easy install
- » BLACK 2883289
- 150 '19-20

#### FRONT & REAR **BRUSHGUARD - SET**

- Includes front and rear bumper
- Durable, E-coated steel construction
- » BLACK 2883287

150 '19-20

ALL-SEASON GREASE TUBE

» 400 g • 502068

**DOT 4 BRAKE FLUID** 

consistent, positive braking,

**ANTI-FREEZE** 

» 250 mL • 502081

» 1 L • 502103 » 25 L • 502271

» 206 L • 502091

» 1 L • 502080

» 200 L • 502151

» 25 L • 502152

» 1 L • 502094

200 L • 502264

25 L • 502267

ANGLE DRIVE

» 1 L • 502089

» 25 L • 502268

» 202 L • 502266

SPORTSMAN, RANGER, RZR

AGL

Polaris DOT 4 Brake Fluid is a high-quality brake fluid

Polaris Extended Life Coolant contains organic acid

technologies to prevent corrosion on metal components.

eliminate scaling, and maximize cooling system performance.

A proprietary blend of additives designed to optimize Polaris®

ORV transmission life. Extreme pressure additives protect

Unlike typical gear case oils, AGL's unique viscosity range

allows instant flow and film protection in extreme cold or

**DEMAND DRIVE FLUID** 

. promote positive engagement.

Engineered specifically for Polaris ORV front drive

protect internal components under heavy loads and

systems. Provides positive 4WD engagement in extreme cold or high heat conditions. Unique friction additives

gears, drive chain, and bearings from scoring and wear.

designed for use in Polaris hydraulic brakes. Superior

high-temp characteristics plus anti-corrosive additives extend the life of brake system components and provide



#### FOR THE LIFE OF YOUR RIDE ONLY THE BEST WILL DO

To create the best oil for any terrain, we invest in rigorous testing to ensure our oil delivers the consistency and performance you demand. The results are Polaris Engineered Lubricants that are tested and perfected to deliver excellent total engine protection for the life of your ride.

#### WHAT COUNTS IN OIL TESTING:

- 1. Does it protect the engine at high temperatures?
- 2. Does it keep the engine free from carbon and buildup?
- 3. Does the oil hold its viscosity over time?

#### **ENGINE CHECKPOINTS**

When evaluating an engine oil and its ability to

RING LANDS: Poor oxidative performance can lead to carbon and varnish buildup, which results in poor ring seal and loss

PISTON RINGS: During the combustion process, extreme pressures are placed on the top ring, forcing it outward toward the cylinder wall, sealing the combustion chamber. With so much force applied, poor oil film strength between the top ring

ROD BEARINGS: Engine bearings ride on an extremely synthetic, will extend the service life of your engine.

CAMSHAFT: Direct Acting Overhead Camshafts are used on many Polaris Prostar Engines. In this application the camshaft pushes directly on the valve, creating very high contact pressures compared to other camshaft configurations. These forces are so great that inferior oil can break down and be forced out of the contact area leading to increased wear. PS-4 full synthetic additives are specifically designed to provide wear protection against this.

protect and preserve the engine's power output and lifespan, Polaris engineers focus on key areas within the engine, some of the most critical ones include:

of power, combustion blow by and fuel dilution of the oil.

and the cylinder wall can lead to cylinder wear and loss of power

thin hydrodynamic film of oil. Poor oil film strength or using an oil with a thinner viscosity, can lead to premature bearing wear or even engine failure. Using an oil with high film strength and a strong viscosity, like PS-4 full

#### **OIL DEVELOPMENT**



MONTHS DEVELOPMENT & TESTING

FOCUSED ON **POLARIS OIL** 

64.374

DYNO **TESTING** 

# 75,000+ HOURS

# **KILOMETERS**

**FIELD TESTING** 

# SPECIFIC NEEDS, SPECIFIC OILS

Polaris invests millions in engine development, and part of that investment is making sure its lubricants-critical to engine performance-are the right formula for your specific engine. The amount of testing data and engineering resources used in developing Polaris lubricants would overwhelm an aftermarket company. Therefore, the aftermarket must spec an oil to an industry-wide standard that must account for a variety of

PS-4 is designed specifically for Polaris 4-cycle engines and has high film strength and wear protection under extreme loads and temperatures. Exclusive anti-wear additives protect engine parts with extra rust and corrosion protection.

**PS-4 EXTREME-DUTY** 

**FULL-SYNTHETIC OIL** 

PS-4 Extreme Duty is optimal for ambient operating temperatures of -18° C to 53° C

» 1L • 2879037

» 4L·2879251

» 25 L • 2879252

» 60 L • 2879003

» 200 L • 2879038

#### PS-4 FULL-SYNTHETIC OIL

- PS-4 is optimal for ambient operating temperatures of -40° C to 38° C
- » 1L 2877263
- » 4L 2877264
- » 25 L 2877868 » 60 L • 502338
- » 200 L 2878003

#### **PS-4 OIL CHANGE KIT**

- · Contains the correct amount of oil for your vehicle and correct oil filter
- » 2202166
- SINGLE 570, TWIN 600, TWIN 700, TWIN 800
- » 2879323 RANGER/RZR 900/1000
- » 2880913
- POLARIS ACE/ETX 325 » 2877473
- 330500, SPORTSMAN 550/850/1000

**ENGINEERED TO MAXIMIZE** 

All Polaris fluids—from anti-freeze to brake fluid—are developed for your

THE LIFE OF YOUR RIDE

vehicle. Trust the only fluids perfectly engineered for your needs.

Proper lubricant application and timing will ensure

owner's manual for lubricant change interval schedules.

FUEL STABILIZER

ethanol corrosion and stabilizes fuel for up to

antioxidant formula

protects against gum

» 125 ml • 502100

starting

optimal vehicle performance. Please refer to your

CARBON CLEAN

Polaris Carbon Clear

» 125 mL • 502082

#### POLARIS ENGINEERS PARTS THAT PUSH THE LIMITS WITHOUT SACRIFICING STRENGTH AND DURABILITY.

We build our products so anyone with the right tools can maintain their vehicle from their own garage - and get them back on the trails where they belong.

# MAINTENANCE

#### **BREAK-IN PERIOD**

The break-in period for your new RANGER is the first 25 hours of operation, or the time it takes to use the first two tanks of fuel. No single action on your part is as important as a proper break-in period. Careful treatment of a new engine will result in more efficient performance and longer life for the engine. Perform the listed procedures carefully.

three hours of operation will damage close-fitted engine parts. Do not operate at full throttle or high speeds for extended periods during the first three hours of use.

#### **AIR FILTERS**

FOR THE LIFE OF YOUR RIDE

Critical to engine performance and severe conditions.

#### **BRAKE PADS**

Check your brakes if you are close to the recommended service interval, hear grinding when applying the brakes, your vehicle is taking longer to stop or if you have to apply more pressure to your pedal to engage the brakes. Check the brake discs for signs of cracks, excessive corrosion or warning.

If the brake pads are contaminated with oils or grease (petroleum products), brake

Discs need to be cleaned with brake cleaner or alcohol based cleaner only.

#### **HALF SHAFT**

Extreme elements can contribute to axle failure when grease escanes the joint. This usually occurs if the CV boot becomes compromised. Full replacement or part specific available

reliability. A clogged air filter can restrict air flow to the engine leading to reduced engine performance. Dirt and debris ingestion can damage the engine leading to reduced engine life or catastrophic failure. Polaris recommends changing the vehicle's air filter at the specified intervals outlined in the owner's manual, which may be shorter if your vehicle is subject to

pads have to be discarded and replaced.

#### **BATTERIES**

Never leave a battery unattended during the storage season. To ensure your battery maintains its level of charge when unused for extended periods of time or during freezing weather, the battery should be connected to a BatteryMINDer", P. 94. Be sure to check for corrosion from the terminals to the ends of the cables.

#### **DRIVE BELTS**

Polaris Engineered belts deliver unmatched performance for your off-road vehicle. Developed and tested on all our engines for all environments and conditions. Check your belt for delamination, hour glassing and glazing.

#### BREAK-IN PERIOD

- · Use lower gear (if available) while varying speeds and avoiding wide oper throttle for 8-16 km
- · If no low gear is available, vary at moderate speeds while avoiding wide open throttle for 80 km

#### **OUR INVESTMENT**

- 32,187 kilometers of field testing
- · Thousands of dyno hours
- 18+ months of development
- (3.000+ design hours) per belt
- 1200+ vehicle validation hours
- · Collaboration with powertrain and clutch engineers

**OIL FILTERS** 

Change oil filters with every oil

protection for your engine. Superior

operating at peak performance. Be

intervals for oil/oil filter changes.

engine protection keeps your engine

sure to follow the suggested service

change to provide the best

#### **VOUR ADVANTAGE**

- · No clutch recalibration
- Less wear and tear due to heat
- · Ensure maximum vehicle performance
- · More time riding, less time wrenching
- Produced in collaboration with
- powertrain and clutch engineers to ensure a perfect fit, maximum performance and ultimate durability

#### MAINTENANCE SCHEDULE

25 HRS/400 km

#### **BREAK-IN MAINTENANCE**

ENGINE OIL: CHANGE

GENERAL LUBRICATION: ALL FITTINGS, PIVOTS, CABLES, ETC.

> **AIR FILTER:** INSPECT & CLEAN REPLACE AS NEEDED

EXHAUST SYSTEM: INSPECT & CLEAN

INSPECT FOR LEAKAGE OR CARBON BUILD UP AT JOINTS INSPECT & CLEAN SCREEN TYPE SPARK ARRESTOR 50 HRS/800 km

# **MONTHS**

#### **EXHAUST SYSTEM:** INSPECT & CLEAN

INSPECT FOR LEAKAGE OR CARBON BUILD UP AT JOINTS INSPECT & CLEAN SCREEN TYPE SPARK ARRESTOR

GENERAL LUBRICATION: ALL FITTINGS, PIVOTS. CABLES, ETC.

> DRIVE BELT: **INSPECT & ADJUST** REPLACE AS NEEDED

# **MONTHS**

DRIVE BELT:

INSPECT & ADJUST REPLACE AS NEEDED

> **TRANSMISSION** FLUID: CHANGE

100 HRS/1600 km

ENGINE OIL:

CHANGE

EXHAUST SYSTEM: INSPECT & CLEAN

INSPECT FOR LEAKAGE OR CARBON BUILD UP AT JOINTS INSPECT & CLEAN SCREEN TYPE SPARK ARRESTOR MONTHS

ENGINE OIL: CHANGE

**BATTERY:** TEST, CLEAN, & CHECK FLUID LEVEL

REPLACE AS NEEDED DRIVE BELT:

INSPECT & ADJUST REPLACE AS NEEDED

TIRES:
INSPECT CONDITION & PRESSURE

**EXHAUST SYSTEM:** INSPECT & CLEAN INSPECT FOR LEAKAGE OR CARBON BUILD UP AT JOINTS

INSPECT & CLEAN SCREEN TYPE SPARK ARRESTOR

## 150 HRS/2400 km 200 HRS/3200 km MONTHS

**ENGINE OIL:** CHANGE

REPLACE AS NEEDED

**BRAKE PADS** & FLUID: INSPECT & CLEAN

> SPARK PLUGS: INSPECT REPLACE AS NEEDED

**EXHAUST SYSTEM:** 

INSPECT & CLEAN SCREEN TYPE SPARK ARRESTOR

**INSPECT & CLEAN** 

INSPECT FOR LEAKAGE OR CARBON BUILD UP AT JOINTS

MONTHS

ENGINE OIL: CHANGE

350 HRS/4020 km

**BATTERY:** TEST, CLEAN, & CHECK FLUID LEVEL REPLACE AS NEEDED

DRIVE BELT: INSPECT & ADJUST REPLACE AS NEEDED

GENERAL LUBRICATION: ALL FITTINGS, PIVOTS. CABLES, ETC.

**EXHAUST SYSTEM: INSPECT & CLEAN** INSPECT FOR LEAKAGE OR CARBON BUILD UP AT JOINTS INSPECT & CLEAN SCREEN
TYPE SPARK ARRESTOR 500 HRS/8045 km **MONTHS** 

> **ENGINE OIL:** CHANGE

**AIR FILTER:** INSPECT, CLEAN REPLACE AS NEEDED

COOLANT: CHECK LEVEL **REPLACE EVERY 2 YEARS** 

**GEARCASES:** CHECK OIL LEVEL

**EXHAUST SYSTEM:** INSPECT & CLEAN INSPECT FOR LEAKAGE OR CARBON BUILD UP AT JOINTS


INSPECT & CLEAN SCREEN TYPE SPARK ARRESTOR

**CHECK YOUR** OWNER'S MANUAL FOR ADDITIONAL RECOMMENDED **SERVICE ITEMS** AND VEHICLE-**SPECIFIC TIMING** 

FEAVY DUTY PARTS

All Polaris parts are developed and tested to help you get the most out of your ride. Now, we're taking the passion of our riders, workers, and outdoor enthusiasts to the next level with HD Parts. These heavyduty parts are engineered for riders who want greater durability and enhanced performance. HD Parts are designed and tested to handle greater wear and tear under all weather conditions. This means longer ride times with less service interruptions and related costs.









MUD



COLD
DOWN TO -40° C



EXTREME HEAT UP TO 54° C



HEAVY PAYLOADS



LIFE

#### SUSPENSION BOOTS'

- Thicker, stronger boot material better withstands cuts and tears
- Prevents the intrusion of water and contaminants, increasing joint life
- More resistant to cracking due to aging

#### BRAKE PADS\*

- · Longer wear life
- Improved braking in wet 8 muddy conditions

#### WHEEL BEARINGS\*

- Utilizes a triple lip seal for improved protection against mud and debris
- Longer life between service and replacement
- Specifically designed for Polaris vehicles

## TIRES\*

- · Increased tread life
- Material and design for enhanced puncture resistance

#### **LUBRICANTS**\*

- High-temperature engine protection
- Increased rust and corrosion protection
- Reduced chance of thermal breakdown in high-temp environments

#### **BATTERIES**\*

Improved starting in cold/poor conditions means increased performance of accessories and longer vehicle operation.

- Larger Capacity
   Measured in Ah (Ampere Hours)
   HD batteries store more energy
- Higher Output
   Measured in CCA (Cold Cranking Amps)
   HD batteries deliver more power when
   starting and power more auxiliary items

# SERVICE PARTS

Polaris Engineered service parts deliver unmatched performance and fit for your off-road vehicle.

All service parts are engineered specifically for your machine. Which means everything is designed, tested and perfected to maximize the life of your ride. Getting Polaris Engineered parts is a decision that pays off in the long run, because it ensures there is a long run.



VISIT YOUR POLARIS DEALER TO SHOP FOR SERVICE PARTS.



# FOR THE LIFE OF YOUR RIDE

Maintenance is the key to keeping your Polaris off-road vehicle performing at its peak. Items like belts, lubricants, and batteries represent only a few of these critical items engineered specifically by Polaris.



# POLARIS ENGINEERED DRIVE BELTS

#### TESTED, PERFECTED

We test each belt on the intended vehicle – we don't just try to make an existing belt "just work".

- Amery Kuhl, Polaris CVT System Engineer

#### **OUR INVESTMENT**

- 32,187 km of field testing
- · Thousands of dyno hours
- •18+ months of development (3,000+ design hours) per belt
- · 1200+ vehicle validation hours
- · Collaboration with powertrain & clutch engineers

#### YOUR ADVANTAGE

- No clutch recalibration
- · Less wear & tear due to heat
- Ensure maximum performance of your vehicle
- More time out riding, less time wrenching

OUR INVESTMENTS ENSURE POLARIS BELTS
OUTPERFORM YOUR EXPECTATIONS.



# **BatteryMINDer®**

## **ENSURE YOUR RIDE IS** READY WHEN YOU ARE.

- · Add years of capacity, power and range to new and older batteries, regardless of type or brand
- · Never over- or under-charged in any temperature
- Leave your vehicle connected for months and return to fully charged and conditioned batteries
- · Recover older or weak batteries that would normally need to be replaced
- Charge and maintain extra backup batteries as well as those in your vehicle
- · Automatic turn-on, sleeps while keeping your batteries at full charge
- · Easy push-button selector to change battery type or time

# 185 cm

#### **POLARIS VEHICLE LIFT**

- Get fast, easy access to the underside of your vehicle
- · Manual and pneumatic operation available
- · Raises vehicle up to 82 cm to make repairs and maintenance faster and easier
- » 544 kg 2830424

IT SECURELY

IT SAFELY

#### **LIFT ATTACHMENTS**

- · Add the appropriate attachment to use your lift for all your off-road vehicles
- » ATV/POLARIS ACE 2830427
- » SNOWMOBILE 2830426







#### **POLARIS FLEX JUMPSTARTER**

- · 12,000 mAh capacity. Two 5V/2.1A USB outputs, 200-lumen flashlight, and a digital battery life monitor. Includes storage case, smart jumper cables, car charger, wall charger, and user guide.
- Jumpstart any engine up to 6.4L. The Polaris Flex Jumpstarter is small enough to be stored in your glovebox and holds its charge so you can count on it when it's needed.

#### **POLARIS X3 CREEPER**

- Three positions: flat, 45-degree angle or seated work stool
- · Helps you perform any repair with ease
- Stay dry and warm away from cold, wet cement floors
- · Easily stores away when not in use
- » BLACK 2830429

#### NEW

2012 LEAD ACID

2830531

12 V

2AME

BC-2410: 61 cm Non-fused

RTA-2415: 61 cm Fused ring

terminal cord set with

Temperature Sensor

Diagnoses battery's

condition - can predict

failing batteries

Quick Connector

ATS-1: Ambient

battery clip cord set with



6 at one time

2012 AGM 2-AMF

2830438

2AMP

12 V Sealed AGM Lead-Acid

Non-fused battery clip cord

set with Quick Connector

Designed for high

sealed hatteries

ormance specialty AGM



1510 1.5 AMP

2830404

12 V

1.5AMP

temperature sensor

Battery clip cord set

with Quick Connector

Optional permanent

Easy to use

economical

mounting tab

3.7 m power cord

12 V Flooded (filler cap) and Sealed Maintenance-Free Batteries

Amhient

4 at one time



1.5 AMP

CONVERTIBLE

2830511

12 V

1.5AMP

compensation

Battery clips

Ring terminal

sensor (installed)

Ontional nermanent

mounting brackets 8

(fully-insulated, aircraft

grade, 15A replaceable

assembly with 15A

Convertible

or bench top use

replaceable fuse

#### **BATTERY MAINTENANCE** TIPS

Extend your battery life with a BatteryMINDer® and these tips.

- 1. Store batteries in a cool. dry location.
- 2. Check that the battery connections are tight. Cables should not be able to be rotated or shifted by hand.
- 3. If your battery has a drain tube, make sure it is free of clogs.
- 4. Clean your battery use a soft brush to scrub the top of the battery. Use baking soda
- Connect a BatteryMINDer\* after using your vehicle even if the vehicle is in regular use.

#### **BATTERYMINDER® ACCESSORIES**



#### BatteryMINDer<sup>6</sup> 3.7 m ĆABLE

PART NUMBER

**COMES WITH** 

**KEY FEATURES** 

CHARGING CURRENT

OVERCHARGE PROTECTION

BATTERIES MAINTAINED

BATTERY COMPATIBILITY

VOI TAGE

- · Made with heavy-duty 16 gauge black zip cord featuring automotive SAE bullet connectors
- » 2830410



#### BatteryMINDer\* VPP-12:12/24 VOLT VEHICLE POWER PLUG

- Allows easy connection to vehicle's battery through lighter or 12/24V power port with replaceable 15 amp fuse.
- » 2830518



#### BatteryMINDer® SPLITTER

- Connect two batteries simultaneously for easy
- · Includes a set of ring
- » 2830409



#### BatteryMINDer® RING TERMINAL

 Features 61 cm long 18-gauge wire

» 2830437

- · Plug has standard .8 cm negative and .95 cm positive
- Replaceable 15 amp in-line fuse for circuit protection



#### BatteryMINDer\* EZ COŃNECT

- · Allows for quick and easy connecting and disconnecting of your BattervMINDer
- · Includes a set of ring
- » 2830411

#### **SHOP ACCESSORIES**



**POLARIS MAGNETIC PARTS TRAY** 

» SILVER • 2830432

» 2830495



POLARIS 8.4 cm **TELESCOPIC MAGNET** 

» BLACK • 2830435



POLARIS 30.5 cm HI-TORQUE RATCHETING DRIVER

» BLACK / BLUE • 2830434



POLARIS LED POCKET **FLASHLIGHT** 

» BLACK • 2830436

# CV BOOT REPAIR KIT

- · A quick trail side fix to increase trail time
- The flexible and durable boot material expands over a cone tool for CV boot repairs, without disassembling CV axles
- Universal fit works as a temporary fix for most powersports axles
- · All components fit inside the cone, and a cover is provided for compact durable storage
- Easily fits in a cargo box, attached to the roll cage, in the glovebox, or many other storage locations



contained inside cone

#### UTV CV BOOT REPAIR KIT

· Kit includes the following items:

FIX ON THE GO | TEMPORARY COVERAGE

- (1) Expandable XL CV Boot
- (1) Reusable Cone Tool
- (2) CV Boot Clamps
- (1) Tube of Silicone Lube
- (1) Grease Packet • (1) Cone Cover
- » 2830526

#### UTV TRAIL **BOOT ONLY**

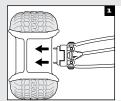
#### » 2830527

#### ATV

#### » CV REPAIR KIT

- 2830528
- » TRAIL BOOT ONLY 2830529

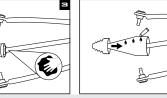
#### **HOW TO INSTALL**



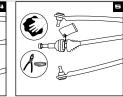
Remove wheel and axle nut



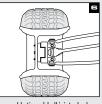
Remove brake caliper, hub, tie rod. Remove old boot and clean joint. and unner and lower hall inints



large end first. See package for



Spread silicone lube on entire cone tool. Slide boot over cone tool, joint/boot, clean sealing points and caliper, axle nut, tire and wheel. install clamps.



#### Refer to your owner's manual for further instructions and torque specifications. \*Designed for temporary CV boot repair. Purchase the OEM CV Boot for a permanent repair.

#### CLEAN I

#### **ALL-PURPOSE CLEANER**

- Professional cleaner, which is formulated with a low pH-value The product spreads well on surfaces and adheres on them for effective cleaning action. Perfectly compatible with rubber, plastic and painted surfaces. The formulation is biodegradable.
- » 500 mL 502309

#### SHINE I

#### **INSTANT SHINE & DETAILER**

- ullet The INSTANT SHINE AND DETAILER is developed for cleaning action without water, Removes insects, dust and dirt with almost no effort. Applicable for plastics, visors, windscreens, paint and metal. The wipe and shine formulation makes surfaces shine, works water repellant and also has an antistatic effect. Perfect for customers living in urban areas with no access to water, for bike trips or showroom bikes.
- » 500 mL 502303

# POLARIS ALL PURPOSE INSTANT SHINE CLEANER AND DETAILER

# BRING IT EVERYWHERE

#### **TRAILERING**



#### **ALUMINUM ARCHED LOADING RAMPS**

- » 193 × 30.5 cm 907 kg 2875384
- » 224 × 30.5 cm 1361 kg 2875386

#### LIGHTWEIGHT TRI-FOLD RAMPS

- · Ramp folds up for transport
- · Capacity for up to 680.7 kg
- · Safety straps included » 183 × 129.5 cm • 2875385
- » 208 × 129.5 cm 2875860

#### **FOLDING ALUMINUM ARCHED RAMPS**

- · Ramp folds up for transport
- Capacity up to 1360.8 kg
- · Safety straps included
- » 224 × 30.5 cm 2875387

#### HITCHES .

3:1 HITCHES

#### **VERSATILE 3 IN 1 FUNCTIONALITY**





· Ball, pin and hook design

- ноок

· Durable, rust resistant steel with black powdercoated finish



- HITCH WITH 5 cm BALL
- » 5 cm x 5 cm RECEIVER 2830522
- » 3 cm x 3 cm RECEIVER 2830523



- 4.8 cm replacement hall for hitch
- Designed to work with 3:1 Hitch
- » 2830524

Removable ball

• HD 1.6 cm pin and clip



5 cm HITCH BALL MOUNT

- » 5 cm RECEIVER TONGUE 2875320 » FRONT HITCH RECEIVER
- 2878846

1.9 cm SHANK

- » 5 cm BALL 2877603
- » 4.8 cm BALL 2877602

STRAPS & ROPES

5.1 cm x 9.1 m RECOVERY STRAP

- 8,165 kg Breaking Strength / 4,082 kg Max. Vehicle Weight
- Built in strap wrap easy storage
- · Loops sewn in to webbing • 1 Strap bag
- » 2884033



5.1 cm x 6.1 m 4536 kg RATCHET STRAP

- · Heavy duty webbing
- 4,536 kg Maximum Load / 1,497 kg Working Load
- Double J-Hooks
- » 2884032



• 3.8 cm 1,361 kg breaking strength

· Keeps tension on tie-down straps to

3.8 cm x 4.6 m 2495 kg

RATCHET STRAP

· 2.495 kgMaximum Load

/831 kg Working Load

· Heavy duty webbing

• 2 Pack

» 2884031

#### SHOCK STRAPS

- · Floating D-Rings

- 2 Pack » 2883296

  - » 2883295 3.8 cm x 2 m

#### COVERS.

#### 2-SEAT & CREW TRAILERING COVERS

- » 2880632 · 570/500/EV EV LI ION '16-18, EV '15-20, 570 '15-20,
- » 2880633 570 CREW CREW 570-4 '15-20



#### 3-SEAT & CREW TRAILERING COVERS

- 2883419 · XP 1000
- XP 900 '13-19 XP 1000 '17-20 1000 '20
- 2883840 CREW XP 1000/900/DIESEL
- XP 1000 '18, CREW XP 900 '15-19, CREW XP 1000 '17-20, CREW 1000 '20
- 2882160 POLARIS PURSUIT CAMO SxS FIELD COVER
- XP 900 '13-19, XP 1000 '17-20, EV LI ION '16-18, EV '11-20, CREW XP 1000 '19-20, CREW 1000 '20, 570 FULL-SIZE '17-20, 570 '14-20, 500 '11-20, 1000 '20



Cooling fabric designed with sun protection in mind. Our chemical-free fabric Coolcore" reduces the surface temperature on our cooling shirt up to 30%, so you don't overheat. It carries a 50 Ultraviolet Protection Factor rating, the highest attainable, blocking 98% of harmful UV rays. Available in long and short sleeve.

SHORT SLEEVE COOLING SHIRTS

MEN'S S-3XL | 2860634

WOMEN'S S-3XL | 2860636

**GLOVE** | 2860641

BLUE/LIME **JERSEY** | 2860647 **GLOVE** | 2860642

MULTICOLOR **JERSEY** | 2860648 **GLOVE** | 2860643

NAVY/PINK **JERSEY** | 2860649 **GLOVE** | 2860644

JERSEY | 2860650 **GLOVE** | 2860645



BOLD TECHNICAL **GEAR** TO **INSPIRE EVERY ADVENTURE** 

# **LAYERING**



S-3XL | 2860548

S-3XL | 2868512









**OFF-ROAD RIDING JERSEYS** 



RIDING JERSEYS & GLOVES

OFF-ROAD RIDING GLOVES

• Adjustable wrist closure for a custom fit • Comfort in the details: silicon finger grips and



S-XL

MULTICOLOR | 2860652

BLUE | 2860651

S-3XL | 2860549

#### STYLISH, LIGHTWEIGHT HELMET WITH 509° FIT AND FINISH

509<sup>®</sup> ALTITUDE HELMET

#### SHELL

· Thermoplastic poly alloy outer shell

ORANGE

#### WEIGHT

· 1260 grams

#### FEATURES

- Revolutionary neck brace-ready shell profile
- Specially designed expanded polyurethane chin insert
- Eight intake/exhaust vents
- · Universal camera mount included
- · Removable breath box included
- Three outer shell molds across eight sizes for excellent fit
- DOT- and ECE 22.05-approved

**P&LARIS®** 





#### 509° ALTITUDE CARBON HELMET

#### DURABLE, ULTRA LIGHTWEIGHT, CARBON FIBER

#### SHELL

· Full carbon fiber shell

#### WEIGHT

· 1100 grams

#### **FEATURES**

- Fidlock® magnetic chin strap technology, easy-on/off technology
- Revolutionary neck brace-ready
- shell profile
- · Removable breath box included
- · Universal camera mount included
- Eight intake /exhaust vent ports • Fully convertible for winter and
- · Three outer shell molds across eight sizes for excellent fit
- · DOT- and ECE 22.05-approved



**CARBON GLOSS** 

S-4XL | **2867815** 

#### **CARBON MATTE** S-4XL | **2867814**

# **GOGGLES**

#### KINGPIN 509° DIRT GOGGLE

#### PREMIUM MATERIALS. ATTRACTIVE PRICE

#### FEATURES

- · Oversized spherical lens delivers optimal peripheral vision
- Metal tear off posts provide strength and durability
- Quick-Change technology allows you to run the best lens tint for conditions



**BLUE** 



ORANGE

**BLACK** 



**RED** 2868670



LIME

#### TENACITY HELMET

#### ALL THE STYLE & PROTECTION IN OUR MOST AFFORDABLE HELMET

#### SHELL

WEIGHT

· 1450 grams

- · Injection-molded plastic
- · Stay cool when pushing the limits with oversized mouth intake and top vents with six rear exits
- · Stay warm on cold days with optional breath deflect or insert (sold separately)

**FEATURES** 

- · Removable, machine-washable liner keeps
- things fresh ride after ride
- DOT- and ECE 22.05-approved





XS-2XL | **2868619** 

XS-2XL | 2868621

XS-2XL | **2868622** 

XS-2XL | **2868620** 

XS-2XL | 2868624



#### **TEKVEST® ULTIMATE PROTECTION**



TEKVEST® SUPERSOFT S-3XL | 2862190

- Zip-off fleece collar diffuses rising body heat to reduce fogging
- Large arm openings for unrestricted movement · Drop-tail design for extended coverage
- 2-stage pockets



TEKVEST® FREESTYLE S-3XL | 2862189

- Strong, protective ultra high molecular weight panels cover shoulders
- · Front and rear mesh panels promote cooling airflow

· Use off-roading and/or snowmobiling

- · Large arm openings for unrestricted
- **TEKVEST®** SHOULDER PADS S-3XL | 2862192



- Molecular Weight Polyethylene
- Adjustable bicep strap
- Quick-attach design for installation or removal in seconds



TEKVEST® YOUTH S-3XL | 2862191

- · Adjustable side straps and arm straps • Strong, protective ultra high molecular
- weight panels cover shoulders
  - Large arm openings for unrestricted

# **JACKETS**





#### FLANNEL JACKET

Stylish and warm flannel shirt/jacket with front snap closure available in 2 colorways. Soft yet durable brushed flannel on the outside lined with warm Sherpa fleece on the inside. Available in Men's sizing S-3XL.

#### Ample storage with 5 total pockets:

- External pockets include 2 chest and 2 hand pockets with snap closures
- · One internal pocket with zip closure



BRONZE S-3XL | 2860864

#### NEW **WORK JACKET**

This warm and rugged jacket was engineered to be tough enough for work and stylish enough for play. The outer fabric is crafted with Nylon 6, a durable, non-stretch woven fabric that is rugged and tear resistant but feels like a soft, comfortable material. Protection and warmth with 100% nylon shell coated with durable water repellency (DWR).

#### External features:

· Superior Durable Water Repellent (DWR) treatment provides water-resistance in the elements
Four external pockets for maximum gear storage

GREEN

S-3XL | 2860862

- · Customized fit with Velcro® wrist closure cuffs
- Internal features:
- 80 gram 3M° Thinsulate for warmth on chilly days
- Built in action back provides comfortable movement and increased range of motion
- Internal zipper pocket Brushed flannel trim



#### SOFTSHELL JACKET

LIGHTWEIGHT PERFORMANCE THAT'S SURPRISINGLY WARM AND PERFECT FOR EVERYDAY WEAR

- DWR prevents precipitation from saturating the jacket's exterior
- · Three external and one internal pocket
- · Lined with 280 grams of soft fleece for warmth
- Removable hood and underarm venting



# **RAIN SUIT**

# **OUTERWEAR BUILT TO WORK HARD 8 PLAY HARD**



RAIN JACKET GRAY S-3XL | 2869527

RAIN PANTS S-3XL | 2869528

- YKK° Zippers

• 100% waterproof lightweight and packable nylon

· Rain jacket has removable hood



LIFESTYLE











BLACK | 2868586 **■N#W** PURPLE FROST | 2860591



RANGER **POLARIS RANGER HAT** GRAY S/M | 2869604 **GRAY L/XL** | 2869605 **POLARIS RANGER TEE** GRAY | 2869580 **OLIVE** | 2869581

# **CAPS**

NEW



GRAY FROST | 2869559

CAMO TRUCKER HAT One-Size BLACK | 2860613 PINK | 2860614



PATCH CORE HAT BLACK S/M | 2868579 BLACK L/XL | 2868580 NAVY S/M | 2868581 NAVY L/XL | 2868582



DASH SNAPBACK HAT One-Size BLACK | 2860595 **GRAY** | 2860596



**CORE SNAPBACK HAT** One-Size BLACK | 2867762 NAVY | 2869544



PATCH TRUCKER HAT One-Size BLACK | 2860597

NAVY | 2860598



RETRO TRUCKER HAT One-Size GRAY/RED | 2869542 GRAY/BLUE | 2869543



KNIT PATCH BEANIE One-Size BLACK | 2860601 **GRAY** | 2860602



FLEECE REVERSIBLE BEANIE One-Size CAMO/GRAY | 2868648 CAMO/BLAZE ORANGE | 2867756

103

# **GIFTS & BRANDED MERCHANDISE**

# **BARWARE**





BEER FLIGHT SAMPLER 2860814





CREDIT CARD BOTTLE OPENER 2860818

#### POLARIS FLASK 2860812

WHISKEY ROCKS 2860813

RECREATION/GARAGE

POLARIS WOODEN COASTERS WITH **BOTTLE OPENER** 2860869

PINT GLASS (Set of 2) 2860815

PARTIE

NEW

**MEN'S CAMO TEE** 

**GRAY** | 2860709

BLACK | 2860710

CAMO POLY HOODIE


S-3XL BLACK | 2860718

**CAMO** 



AN=W

**WOMEN'S CAMO TEE** BLACK | 2860836 **OLIVE** | 2860837



**HUNTER CAMO HOODIE** 

S-3XL

**OLIVE** | 2868716 **GRAY** | 2860728

CAMO HOODIE

WOMEN'S | 2867898

MEN'S | 2867879

POLARIS STEEL SIGN (35.6 x 91.4 cm) 2860868

CARD DECK

2860816







RANGER FLAG (.9 x 1.5 m)



POLARIS WOOD SIGN (26.7 x 61 cm) 2860866



POLARIS ALUMINUM SIGN


2860867



MINI RANGER TOY 2860820

# RECOMMENDED RANGER PACKAGES SO YOU CAN WORK & PLAY HARDER

Choose an entire package or mix-and-match individual accessories.









# DOMINATE ANY ENVIRONMENT



**WHEELS & TIRES** 

**SEE P. 52** 

TIRE: MUD XC

WHEEL: SHACKLE MATTE BLACK

PELARIS

MY20 RGR APP EMEA

Unless noted, trademarks are the property of Polaris Industries Inc. 508° is a registered trademark of Teton Outfitters, LLC. Apple® and App Store® are registered trademark of Apple Inc. Batteryminder® is a registered trademark of Bluetooth® is a registered trademark of Bluetooth® is a registered trademark of Browning® is a registered trademark of Fox Factory Inc. Google Play® is a registered trademark of Google, Inc. High Lifter® is a trademark of High Lifter® routers, Inc. Howelink® is a registered trademark of Johnson Controls Technology Inc. Honda® and Ploneer® are registered trademarks of Honda Motor Company, Ltd. Mathews® is a registered trademark of Mitek Corporation. OGIO® is a registered trademark of Mitek Corporation. OGIO® is a registered trademark of Mitek Corporation. OGIO® is a registered trademark of Dittor® is a registered trademark of Fox Fox Inc. MIX® is a registered trademark of Fox Fox Inc. MIX® is a registered trademark of Fox Fox Inc. MIX® is a registered trademark of Fox Fox Inc. MIX® is a registered trademark of Fox Fox Inc. MIX® is a registered trademark of Fox Fox Inc. MIX® is a registered trademark of Fox Fox Inc. MIX® is a registered trademark of Fox Fox Inc. MIX® is a registered trademark of Fox Fox Inc. MIX® is a registered trademark of Fox Fox Inc. MIX® is a registered trademark of Mixer Evans Enterprises Corp. Yet is a registered trademark of Yet Coolers, LLC. YKK® is a registered trademark of Yet Coolers, LLC. YKK® is a registered trademark of Yet Coolers, LLC. WKK® is a registered trademark of Yet Coolers, LLC. Apple Inc. MIX Inc. MIX® Inc. M